# **Daldrup & Soehne**

Germany/ Alternative Energy

Flash note



Investment Research Reason: Company Newsflow 8 February 2017

Buy					
from Accumulate					
Share price: EU	R		7.97		
closing price as of 07/02/2017					
Target price: El	JR		9.50		
from Target Price: EUI	7	1	15.00		
Reuters/Bloomberg		4DSG.	DE/4DS GR		
Daily avg. no. trad. sh. 12 i	nth		2		
Daily avg. trad. vol. 12 mth		0.00			
Price high 12 mth (EUR)		9.81			
Price low 12 mth (EUR)		7.32			
Abs. perf. 1 mth			7.5%		
Abs. perf. 3 mth			-8.9%		
Abs. perf. 12 mth			-3.6%		
Market capitalisation (EURm) 43					
•	XIII)				
Current N° of shares (m)			5		
Free float			35%		
Key financials (EUR)	12/15	12/16e	12/17e		
Sales (m)	17	31	40		
EBITDA (m)	5	5	5		
EBITDA margin	26.1%	15.2%	11.6%		
EBIT (m)	1	1	1		
EBIT margin	4.6% 0	2.3%	3.3%		
Net Profit (adj.)(m) ROCE	1.3%	1.2%	2.2%		
Net debt/(cash) (m)	9	7	2.2/0		
Net Debt Equity	0.2	0.1	0.2		
Net Debt/EBITDA	1.9	1.4	1.8		
Int. cover(EBITDA/Fin.int)	5.8	6.0	5.8		
EV/Sales	3.2	1.6	1.3		
EV/EBITDA	12.3	10.6	11.5		
EV/EBITDA (adj.)	12.3	10.6	11.5		
EV/EBIT	68.9	69.8	40.6		
P/E (adj.)	nm	nm	nm		
P/BV	1.0	0.9	0.9		
OpFCF yield	-39.9%	4.9%	-3.3%		
Dividend yield	0.0% 0.07	0.0%	0.0%		
EPS (adj.) BVPS	8.44	0.01 8.45	0.08 8.53		
DPS	0.00	0.00	0.00		
DFG	0.00	0.00	0.00		



Shareholders: DALDRUP Family 65%;

# Shift in company strategy – upgrade to BUY

Daldrup & Söhne continues its shift in the overall group strategy. Within the next years the group will continue to move from being a specialist geothermal drilling project company towards a mid-sized energy supplier. Daldrup will continue to cover the full value-added chain from first feasibility studies up to complete turnkey projects including energy supply. Being successful on this way the risk profile of Daldrup will change and will lead to more steady revenues and cash-flows.

- Full-year 2016e financial guidance can be reached: Daldrup plans to achieve 2016e a total operating output (TOO) of €33m and an EBIT-margin in the range of 2% to 5%. Given the solid growth in TOO in H1 2016e with a plus of 89% to EUR21m the second half has to deliver some EUR12m in order to reach the own guidance what is justified in our view based on the improved project situation. We are looking for a full-year EBIT of EUR0.72m which equals to a margin of 2.2% based of TOO and 2.3% based on group sales.
- ✓ Project update: Taufkirchen (Daldrup share: 38.6%): Since end of 2015 district heating supply is in operation and the start of electricity production is expected for mid-year 2017e according to the company. Landau (Daldrup share: 40%): The State Agency for Geology and Mining of Rhineland-Palatinate has prolonged the main factory qualification. Following both several final technical checks and a testing phase Landau could start regular production in the course of 2017e. Neuried (Daldrup share: 100%): Law suit of the town of Kehl in opposition to the existing drill permit is still pending and so far no news.
- ✓ New orders: Daldrup group is engaged in the bidding process for various new geothermal projects in Germany and abroad (e.g. Bernried, Netherlands, Belgium, France). Total project volume could go up to more than €50m and if Daldrup would be successful capacity utilisation is secured up into FY2018e in our view.
- ✓ EEG 2017 news: The updated rules have confirmed the fixed funding rates of €25.2 cents/kW/h for current and planned projects until 2021. It is worth to mention that prices for geothermal energy will not be fixed in a bidding process which gives a much better basis for the entire calculation process and thus makes it more attractive for potential investors.
- ✓ Upgrade to BUY: Following two difficult years the business outlook for Daldrup will improve in our view. The project pipeline is promising and gives a better visibility up to FY2018e. Based on our DCF-model we arrive at an updated target price of rounded €9.50 per share. Based on the current share price of €7.97 it will give Daldrup shares an upside potential of 19%. Therefore we upgrade the shares to BUY (old: Accumulate). Key risks comprise e.g. 1) General risks coming from the project business. 2) Further delays in the key projects.
- √ With this note coverage is transferred to Winfried Becker.

Analyst(s): Winfried Becker +49 69 58997-416 winfried.becker@equinet-ag.de

For important disclosure information, please refer to the disclaimer page of this report

For company description please see summary table footnote



All ESN research is available on Bloomberg ("ESNR"), Thomson-Reuters, S&P Capital IQ, FactSet

### **Valuation Update**

We continue to evaluate the price target for Daldrup with our DCF-model. An adequate peer group is not available in our view due to the fact that there is no other listed European company covering the complete value-added chain as Daldrup does. Given the promising project pipeline we expect substantial growth in revenues, TOO and EBIT up to FY2019e. It will also lead to higher capex needs in the next years to come. The foreseeable regular electricity production at the powerplants in Taufkirchen and Landau will generate more steady revenues and cash flows.

As a result of these base assumptions we arrive at an enterprise value of €61.8m or €9.52 per share. Rounded down we fix our new target price at €9.50 per share which gives Daldrup an upside potential of rounded 19%.

Exhibit 1: Daldrup - DCF-model

			Phase I					Phase I	I		Phase III
EUR m	2016e	2017e	2018e	2019e	2020e	2021e	2022e	2023e	2024e	2025e	
_		22.5	47.0		<b>50.0</b>		04.0			<b>-</b> 4.4	
Revenues	31.0	39.5	47.0	55.5	58.8	61.9	64.8	67.3	69.6	71.4	
gro wth rate	79.7%	27.4%	19.0%	18.1%	5.9%	5.3%	4.6%	4.0%	3.3%	2.7%	
EBIT	0.7	1.3	2.1	4.2	4.7	4.7	4.8	4.8	4.7	4.6	
EBIT margin	2.3%	3.3%	4.5%	7.6%	7.9%	7.6%	7.3%	7.1%	6.8%	6.5%	
Tax	-0.2	-0.4	-0.6	-1.3	-1.4	-1.4	-1.4	-1.4	-1.4	-1.4	
Tax rate	30%	30%	30%	30%	30%	30%	30%	30%	30%	30%	
Depr. & Amort.	4.0	3.3	2.8	2.2	2.4	1.9	1.6	1.5	1.4	1.4	
% of sales	12.9%	8.4%	6.0%	4.0%	4.1%	3.0%	2.4%	2.2%	2.0%	1.9%	
Capex	-1.4	-2.4	-1.9	-1.6	-1.8	-1.5	-1.5	-1.4	-1.4	-1.4	
% of sales	4.5%	6.0%	4.0%	2.8%	3.0%	2.5%	2.3%	2.1%	2.1%	2.0%	
Change in WC & P	-1.5	-1.1	0.1	-0.2	0.6	0.7	0.7	0.7	8.0	0.8	
% of sales	4.9%	2.8% <b>0.8</b>	-0.3% <b>2.5</b>	0.4%	-1.1%	-1.1% <b>4.3</b>	-1.1% <b>4.2</b>	-1.1% <b>4.1</b>	-1.1% <b>4.1</b>	-1.1% <b>4.0</b>	73.4
Free Cash Flow growth rate	<b>1.6</b> nm	-53.2%	_	<b>3.4</b> 33.8%	<b>4.5</b> 34.0%	-5.4%	<b>4.2</b> -2.8%	-1.6%	<b>4. I</b> -1.3%	<b>4.0</b> -2.1%	73.4 2.0%
Present Value FCF	1.6	0.7	2.2	2.7	3.4	3.0	2.7	2.5	2.3	2.1	38.6
PV Phase I		10.7			Risk fre	e rate	3.50%		Targ. eq	uity ratio	55%
PV Phase II		12.6			Premiur	n Equity	5.00%		Beta		1.40
PV Phase III		38.6			Premiur	n Debt	2.00%		WACC		7.51%
Enterprise value		61.8			Sensitiv	rity		Gro	wth in pl	nase III	
- Net Debt (Cash)		8.8					1.0%	1.5%	2.0%	2.5%	3.0%
- Pension Provisions		0.8		•		6.76%	9.7	10.4	11.3	12.4	13.7
- Minorities & Peripherals	S	0.5				7.13%	9.0	9.6	10.4	11.2	12.3
+ MV of financial assets	-	-			WACC	7.51%	8.4	8.9	9.5	10.3	11.2
- Paid-out dividends for la	act EV	0.0			···AGG	7.88%	7.8	8.3	8.8	9.4	10.2
+/- Other EV items	25111	0.0				8.26%	7.3	7.7	8.2	-	9.3
+/- Other Evitems						0.20%	7.3	1.1	0.2	8.7	9.3
Equity value		51.8									
Number of shares		5.4410									
Value per share (€)		9.52									
Current Price (€)		7.97									
Upside		19%									

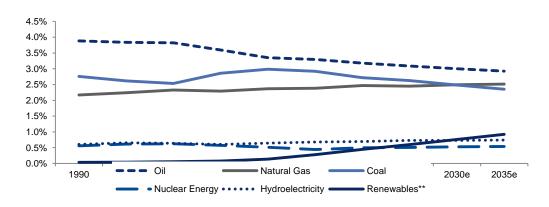
Source: equinet Research



### Renewables will gain in importance

According to the latest energy outlook from BP the subsector of renewables (wind, solar, **geothermal**, biomass and biofuels) will gain in importance. Global energy consumption by fuel type for 2015 shows a share of total of 2.8% for all the renewables. This has doubled since 2010 and no other energy type is growing faster but still on an absolute low level.

Exhibit 2: Energy consumption by fuel - Renewables will gain in importance



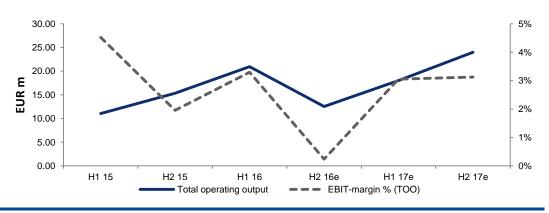
Source: BP – Energy report 2017

As the chart shows there is a further strong growth expected until 2035. According to the BP scenario renewables are expected to reach a share of 9.2% in 2035. Despite the uncertainties inherent in such forecasts it will reflect the efforts of a lot of countries to produce more "green energy" as the problem of CO<sub>2</sub>-emissions is growing.

As far as Germany is concerned 2015 electricity production from renewables has reached 195.9bn kWh (+20%) of which a minor 0.1% was generated by geothermal energy. The geothermal subsector reported a favourable growth of 33% to 130m kWh. Looking to continental Europe other countries with strong growth in 2015 in geothermal are Finland (+81% yoy), France (+74% yoy) and Switzerland (+63% yoy). Among these countries the Daldrup group is in several bidding processes as outlined below and so far will have a good chance to participate in the expected growth in Europe.

## H2 2016e and project outlook

Exhibit 3: Daldrup: Total operating output and EBIT-margin by half-year



Source: Daldrup, equinet Research



Following its H1 2016 reporting Daldrup has confirmed its full-year 2016e financial guidance. Total operating output (which is the more useful financial item for project companies) should reach €33m. H1 2016 came out at €21m (+89%) so that in order to reach the full year target the second half has to deliver €12m in TOO what is justified in our view. The Geothermal Energy division 2016e will deliver ~50% of the group`s total. Daldrup is engaged in some bidding processes for new geothermal projects e.g. in the Netherlands (e.g. energy supply for green houses), Belgium and France. Project volume is higher than €50m in our view and in case of a successful bidding process it will utilise Daldrup's drilling capacity until FY2018e. In addition at the Taufkirchen plant regular production of electricity could start by mid-year 2017 and then will deliver a steady revenue stream of some hundred thousand EUR per months. Technical problems with damaged heat exchangers have been solved in that way, that new aggregates were ordered at a different supplier company and delivery is expected to take place in the first quarter 2017e. The Landau plant is in preparation to start regular production in the course of the year 2017e. Full available technical capacity is up to 3.6 MW for electricity and 7 MW for thermal energy.







Daldrin	O Cooke	e: Summary	tables.
Daigrub	& Soenne	a: Summarv	tables

PROFIT A LOCA (FUR. )	10/0010	10/0011	10/0015	10/0010	40/004=	10/0010
PROFIT & LOSS (EURm)	12/2013	12/2014	12/2015	12/2016e	12/2017e	12/2018e
Sales	60.8	52.3	17.3	31.0	39.5	47.0
Cost of Sales & Operating Costs	-55.6	-58.6	-12.8	-26.3	-34.9	-42.1
Non Recurrent Expenses/Income	0.0	0.0	0.0	0.0	0.0	0.0
EBITDA	5.2	-6.3	4.5	4.7	4.6	4.9
EBITDA (adj.)*	5.2	-6.3	4.5	4.7	4.6	4.9
Depreciation	-4.0	-12.1	-3.7	-4.0	-3.3	-2.8
EBITA	1.2	-18.4	0.8	0.7	1.3	2.1
EBITA (adj)*	1.2	-18.4	0.8	0.7	1.3	2.1
Amortisations and Write Downs	0.0	0.0	0.0	0.0	0.0	0.0
of which PPA amortisation	0.0	0.0	0.0	0.0	0.0	0.0
EBIT	1.2	-18.4	0.8	0.7	1.3	2.1
EBIT (adj.)*	1.2	-18.4	0.8	0.7	1.3	2.1
* **						
Net Financial Interest	-0.5	-0.5	-0.8	-0.8	-0.8	-0.6
Other Financials	0.0	0.0	0.0	0.0	0.0	0.0
Associates	0.0	0.0	0.0	0.1	0.1	0.1
Other Non Recurrent Items	0.0	0.0	0.0	0.0	0.0	0.0
Earnings Before Tax (EBT)	0.6	-18.9	0.0	0.0	0.6	1.6
Tax	-0.5	-0.1	0.1	0.0	-0.2	-0.5
Tax rate	85.6%	n.m.	n.m.	30.0%	30.0%	30.0%
Discontinued Operations	0.0	0.0	0.0	0.0	0.0	0.0
Minorities	0.1	2.7	0.2	0.0	0.0	0.0
Net Profit (reported)	0.2	-16.3	0.4	0.0	0.4	1.1
Net Profit (adj.)	0.2	-16.3	0.4	0.0	0.4	1.1
	40/0040	40/0044	40/0045	40/0040	40/0047	40/0040
CASH FLOW (EURm)	12/2013	12/2014	12/2015	12/2016e	12/2017e	12/2018e
Cash Flow from Operations before change in NWC	-0.9	1.1	-7.0	5.0	2.0	5.4
Change in Net Working Capital	1.6	2.4	-10.4	-1.5	-1.1	0.1
Cash Flow from Operations	0.7	3.5	-17.4	3.5	0.9	5.5
Capex	-2.0	-1.3	-0.6	-1.4	-2.4	-1.9
Net Financial Investments	0.1	0.0	0.0	0.0	0.0	0.0
Free Cash Flow	-1.2	2.2	-18.0	2.1	-1.4	3.7
Dividends	0.0	0.0	0.0	0.0	0.0	0.0
Other (incl. Capital Increase & share buy backs)	0.0	0.0	0.0	0.0	0.0	0.0
Change in Net Debt	-1.2	2.2	-18.0	2.1	-1.4	3.7
• • • • • • • • • • • • • • • • • • • •	<b>-1.2</b> 0.8	<b>2.2</b> -12.9	<b>-18.0</b> 0.6	<b>2.1</b> 0.5	<b>-1.4</b> 0.9	<b>3.7</b> 1.5
Change in Net Debt NOPLAT	0.8	-12.9	0.6	0.5	0.9	1.5
Change in Net Debt NOPLAT  BALANCE SHEET & OTHER ITEMS (EURm)	0.8 <b>12/2013</b>	-12.9 <b>12/2014</b>	0.6 <b>12/2015</b>	0.5 <b>12/2016e</b>	0.9 <b>12/2017e</b>	1.5 <b>12/2018e</b>
Change in Net Debt NOPLAT  BALANCE SHEET & OTHER ITEMS (EURm) Net Tangible Assets	0.8 <b>12/2013</b> 40.0	-12.9 <b>12/2014</b> 28.9	0.6 <b>12/2015</b> 26.5	0.5 <b>12/2016e</b> 24.1	0.9 <b>12/2017e</b> 23.2	1.5 <b>12/2018e</b> 22.4
Change in Net Debt NOPLAT  BALANCE SHEET & OTHER ITEMS (EURm)	0.8 <b>12/2013</b>	-12.9 <b>12/2014</b>	0.6 <b>12/2015</b>	0.5 <b>12/2016e</b>	0.9 <b>12/2017e</b>	1.5 <b>12/2018e</b>
Change in Net Debt NOPLAT  BALANCE SHEET & OTHER ITEMS (EURm) Net Tangible Assets	0.8 <b>12/2013</b> 40.0	-12.9 <b>12/2014</b> 28.9	0.6 <b>12/2015</b> 26.5	0.5 <b>12/2016e</b> 24.1	0.9 <b>12/2017e</b> 23.2	1.5 <b>12/2018e</b> 22.4
Change in Net Debt NOPLAT  BALANCE SHEET & OTHER ITEMS (EURm) Net Tangible Assets Net Intangible Assets (incl.Goodwill)	0.8 12/2013 40.0 3.3 19.7	-12.9 <b>12/2014</b> 28.9 2.7 24.4	0.6 12/2015 26.5 2.0 22.7	0.5 <b>12/2016e</b> 24.1 1.8	0.9 <b>12/2017e</b> 23.2 1.8	1.5 12/2018e 22.4 1.7 22.7
Change in Net Debt NOPLAT  BALANCE SHEET & OTHER ITEMS (EURm) Net Tangible Assets Net Intangible Assets (incl.Goodwill) Net Financial Assets & Other Total Fixed Assets	0.8  12/2013  40.0  3.3  19.7  63.0	-12.9  12/2014 28.9 2.7 24.4 55.9	0.6  12/2015 26.5 2.0 22.7 51.3	0.5  12/2016e 24.1 1.8 22.7 48.7	0.9  12/2017e 23.2 1.8 22.7 47.7	1.5  12/2018e 22.4 1.7 22.7 46.8
Change in Net Debt NOPLAT  BALANCE SHEET & OTHER ITEMS (EURm) Net Tangible Assets Net Intangible Assets (incl.Goodwill) Net Financial Assets & Other Total Fixed Assets Inventories	0.8  12/2013  40.0  3.3  19.7  63.0  1.2	-12.9  12/2014  28.9  2.7  24.4  55.9  2.1	0.6  12/2015 26.5 2.0 22.7 51.3 12.5	0.5  12/2016e 24.1 1.8 22.7 48.7 13.9	0.9  12/2017e 23.2 1.8 22.7 47.7 14.9	1.5 12/2018e 22.4 1.7 22.7 46.8 14.7
Change in Net Debt NOPLAT  BALANCE SHEET & OTHER ITEMS (EURm) Net Tangible Assets Net Intangible Assets (incl.Goodwill) Net Financial Assets & Other Total Fixed Assets Inventories Trade receivables	0.8  12/2013  40.0  3.3  19.7  63.0  1.2  14.0	-12.9  12/2014  28.9  2.7  24.4  55.9  2.1  6.5	0.6  12/2015 26.5 2.0 22.7 51.3 12.5 5.7	0.5  12/2016e 24.1 1.8 22.7 48.7 13.9 6.3	0.9  12/2017e 23.2 1.8 22.7 47.7 14.9 6.7	1.5 12/2018e 22.4 1.7 22.7 46.8 14.7 6.7
Change in Net Debt NOPLAT  BALANCE SHEET & OTHER ITEMS (EURm) Net Tangible Assets Net Intangible Assets (incl.Goodwill) Net Financial Assets & Other Total Fixed Assets Inventories Trade receivables Other current assets	0.8  12/2013  40.0  3.3  19.7  63.0  1.2  14.0  14.5	-12.9  12/2014  28.9  2.7  24.4  55.9  2.1  6.5  10.0	0.6  12/2015 26.5 2.0 22.7 51.3 12.5 5.7 16.2	0.5  12/2016e 24.1 1.8 22.7 48.7 13.9 6.3 14.0	0.9  12/2017e 23.2 1.8 22.7 47.7 14.9 6.7 15.0	1.5  12/2018e 22.4 1.7 22.7 46.8 14.7 6.7 15.3
Change in Net Debt NOPLAT  BALANCE SHEET & OTHER ITEMS (EURm) Net Tangible Assets Net Intangible Assets (incl.Goodwill) Net Financial Assets & Other Total Fixed Assets Inventories Trade receivables	0.8  12/2013  40.0  3.3  19.7  63.0  1.2  14.0	-12.9  12/2014  28.9  2.7  24.4  55.9  2.1  6.5	0.6  12/2015 26.5 2.0 22.7 51.3 12.5 5.7 16.2 -3.2	0.5  12/2016e 24.1 1.8 22.7 48.7 13.9 6.3	0.9  12/2017e 23.2 1.8 22.7 47.7 14.9 6.7	1.5  12/2018e 22.4 1.7 22.7 46.8 14.7 6.7 15.3 -5.0
Change in Net Debt NOPLAT  BALANCE SHEET & OTHER ITEMS (EURm) Net Tangible Assets Net Intangible Assets (incl.Goodwill) Net Financial Assets & Other Total Fixed Assets Inventories Trade receivables Other current assets	0.8  12/2013  40.0  3.3  19.7  63.0  1.2  14.0  14.5	-12.9  12/2014  28.9  2.7  24.4  55.9  2.1  6.5  10.0	0.6  12/2015 26.5 2.0 22.7 51.3 12.5 5.7 16.2	0.5  12/2016e 24.1 1.8 22.7 48.7 13.9 6.3 14.0	0.9  12/2017e 23.2 1.8 22.7 47.7 14.9 6.7 15.0	1.5  12/2018e 22.4 1.7 22.7 46.8 14.7 6.7 15.3
Change in Net Debt NOPLAT  BALANCE SHEET & OTHER ITEMS (EURm) Net Tangible Assets Net Intangible Assets (incl.Goodwill) Net Financial Assets & Other Total Fixed Assets Inventories Trade receivables Other current assets Cash (-)	0.8  12/2013  40.0  3.3  19.7  63.0  1.2  14.0  14.5  -5.0	-12.9  12/2014  28.9  2.7  24.4  55.9  2.1  6.5  10.0  -4.5	0.6  12/2015 26.5 2.0 22.7 51.3 12.5 5.7 16.2 -3.2	0.5  12/2016e 24.1 1.8 22.7 48.7 13.9 6.3 14.0 -4.4	0.9  12/2017e  23.2  1.8  22.7  47.7  14.9  6.7  15.0  -2.4	1.5  12/2018e 22.4 1.7 22.7 46.8 14.7 6.7 15.3 -5.0
Change in Net Debt NOPLAT  BALANCE SHEET & OTHER ITEMS (EURm) Net Tangible Assets Net Intangible Assets (incl.Goodwill) Net Financial Assets & Other Total Fixed Assets Inventories Trade receivables Other current assets Cash (-) Total Current Assets Total Assets	0.8  12/2013  40.0  3.3  19.7  63.0  1.2  14.0  14.5  -5.0  34.7  97.7	-12.9  12/2014  28.9  2.7  24.4  55.9  2.1  6.5  10.0  -4.5  23.1  79.0	0.6  12/2015 26.5 2.0 22.7 51.3 12.5 5.7 16.2 -3.2 37.6 88.9	0.5  12/2016e 24.1 1.8 22.7 48.7 13.9 6.3 14.0 -4.4 38.5 87.2	0.9  12/2017e 23.2 1.8 22.7 47.7 14.9 6.7 15.0 -2.4 39.0 86.7	1.5  12/2018e 22.4 1.7 22.7 46.8 14.7 6.7 15.3 -5.0 41.6 88.5
Change in Net Debt NOPLAT  BALANCE SHEET & OTHER ITEMS (EURm) Net Tangible Assets Net Intangible Assets (incl.Goodwill) Net Financial Assets & Other Total Fixed Assets Inventories Trade receivables Other current assets Cash (-) Total Current Assets Total Assets Shareholders Equity	0.8  12/2013  40.0  3.3  19.7  63.0  1.2  14.0  14.5  -5.0  34.7  97.7  62.5	-12.9  12/2014  28.9  2.7  24.4  55.9  2.1  6.5  10.0  -4.5  23.1  79.0  45.6	0.6  12/2015 26.5 2.0 22.7 51.3 12.5 5.7 16.2 -3.2 37.6 88.9 45.9	0.5  12/2016e 24.1 1.8 22.7 48.7 13.9 6.3 14.0 -4.4 38.5 87.2 46.0	0.9  12/2017e 23.2 1.8 22.7 47.7 14.9 6.7 15.0 -2.4 39.0 86.7 46.4	1.5  12/2018e 22.4 1.7 22.7 46.8 14.7 6.7 15.3 -5.0 41.6 88.5 47.5
Change in Net Debt NOPLAT  BALANCE SHEET & OTHER ITEMS (EURm) Net Tangible Assets Net Intangible Assets (incl.Goodwill) Net Financial Assets & Other Total Fixed Assets Inventories Trade receivables Other current assets Cash (-) Total Current Assets Total Assets Shareholders Equity Minority	0.8  12/2013  40.0 3.3 19.7 63.0 1.2 14.0 14.5 -5.0 34.7 97.7 62.5 3.5	-12.9  12/2014  28.9  2.7  24.4  55.9  2.1  6.5  10.0  -4.5  23.1  79.0  45.6  0.8	0.6  12/2015 26.5 2.0 22.7 51.3 12.5 5.7 16.2 -3.2 37.6 88.9 45.9 0.5	0.5  12/2016e 24.1 1.8 22.7 48.7 13.9 6.3 14.0 -4.4 38.5 87.2 46.0 0.5	0.9  12/2017e 23.2 1.8 22.7 47.7 14.9 6.7 15.0 -2.4 39.0 86.7 46.4 0.5	1.5  12/2018e 22.4 1.7 22.7 46.8 14.7 6.7 15.3 -5.0 41.6 88.5 47.5 0.5
Change in Net Debt NOPLAT  BALANCE SHEET & OTHER ITEMS (EURm) Net Tangible Assets Net Intangible Assets (incl.Goodwill) Net Financial Assets & Other Total Fixed Assets Inventories Trade receivables Other current assets Cash (-) Total Current Assets Total Assets Shareholders Equity Minority Total Equity	0.8  12/2013  40.0  3.3  19.7  63.0  1.2  14.0  14.5  -5.0  34.7  97.7  62.5  3.5  66.0	-12.9  12/2014  28.9  2.7  24.4  55.9  2.1  6.5  10.0  -4.5  23.1  79.0  45.6  0.8  46.4	0.6  12/2015 26.5 2.0 22.7 51.3 12.5 5.7 16.2 -3.2 37.6 88.9 45.9 0.5 46.5	0.5  12/2016e 24.1 1.8 22.7 48.7 13.9 6.3 14.0 -4.4 38.5 87.2 46.0 0.5 46.5	0.9  12/2017e 23.2 1.8 22.7 47.7 14.9 6.7 15.0 -2.4 39.0 86.7 46.4 0.5 46.9	1.5  12/2018e 22.4 1.7 22.7 46.8 14.7 6.7 15.3 -5.0 41.6 88.5 47.5 0.5 48.0
Change in Net Debt NOPLAT  BALANCE SHEET & OTHER ITEMS (EURm) Net Tangible Assets Net Intangible Assets (incl.Goodwill) Net Financial Assets & Other Total Fixed Assets Inventories Trade receivables Other current assets Cash (-) Total Current Assets Total Assets Shareholders Equity Minority	0.8  12/2013  40.0 3.3 19.7 63.0 1.2 14.0 14.5 -5.0 34.7 97.7 62.5 3.5 66.0 -2.8	-12.9  12/2014  28.9  2.7  24.4  55.9  2.1  6.5  10.0  -4.5  23.1  79.0  45.6  0.8  46.4  -1.6	0.6  12/2015 26.5 2.0 22.7 51.3 12.5 5.7 16.2 -3.2 37.6 88.9 45.9 0.5 46.5 -0.1	0.5  12/2016e 24.1 1.8 22.7 48.7 13.9 6.3 14.0 -4.4 38.5 87.2 46.0 0.5	0.9  12/2017e 23.2 1.8 22.7 47.7 14.9 6.7 15.0 -2.4 39.0 86.7 46.4 0.5 46.9 -3.5	1.5  12/2018e 22.4 1.7 22.7 46.8 14.7 6.7 15.3 -5.0 41.6 88.5 47.5 0.5 48.0 -5.6
Change in Net Debt NOPLAT  BALANCE SHEET & OTHER ITEMS (EURm) Net Tangible Assets Net Intangible Assets (incl.Goodwill) Net Financial Assets & Other Total Fixed Assets Inventories Trade receivables Other current assets Cash (-) Total Current Assets Total Assets Shareholders Equity Minority Total Equity	0.8  12/2013  40.0  3.3  19.7  63.0  1.2  14.0  14.5  -5.0  34.7  97.7  62.5  3.5  66.0	-12.9  12/2014  28.9  2.7  24.4  55.9  2.1  6.5  10.0  -4.5  23.1  79.0  45.6  0.8  46.4	0.6  12/2015 26.5 2.0 22.7 51.3 12.5 5.7 16.2 -3.2 37.6 88.9 45.9 0.5 46.5	0.5  12/2016e 24.1 1.8 22.7 48.7 13.9 6.3 14.0 -4.4 38.5 87.2 46.0 0.5 46.5	0.9  12/2017e 23.2 1.8 22.7 47.7 14.9 6.7 15.0 -2.4 39.0 86.7 46.4 0.5 46.9	1.5  12/2018e 22.4 1.7 22.7 46.8 14.7 6.7 15.3 -5.0 41.6 88.5 47.5 0.5 48.0
Change in Net Debt NOPLAT  BALANCE SHEET & OTHER ITEMS (EURm) Net Tangible Assets Net Intangible Assets (incl.Goodwill) Net Financial Assets & Other Total Fixed Assets Inventories Trade receivables Other current assets Cash (-) Total Current Assets Total Assets Shareholders Equity Minority Total Equity Long term interest bearing debt	0.8  12/2013  40.0 3.3 19.7 63.0 1.2 14.0 14.5 -5.0 34.7 97.7 62.5 3.5 66.0 -2.8	-12.9  12/2014  28.9  2.7  24.4  55.9  2.1  6.5  10.0  -4.5  23.1  79.0  45.6  0.8  46.4  -1.6	0.6  12/2015 26.5 2.0 22.7 51.3 12.5 5.7 16.2 -3.2 37.6 88.9 45.9 0.5 46.5 -0.1	0.5  12/2016e 24.1 1.8 22.7 48.7 13.9 6.3 14.0 -4.4 38.5 87.2 46.0 0.5 46.5 -1.9	0.9  12/2017e 23.2 1.8 22.7 47.7 14.9 6.7 15.0 -2.4 39.0 86.7 46.4 0.5 46.9 -3.5	1.5  12/2018e 22.4 1.7 22.7 46.8 14.7 6.7 15.3 -5.0 41.6 88.5 47.5 0.5 48.0 -5.6
Change in Net Debt NOPLAT  BALANCE SHEET & OTHER ITEMS (EURm) Net Tangible Assets Net Intangible Assets (incl.Goodwill) Net Financial Assets & Other Total Fixed Assets Inventories Trade receivables Other current assets Cash (-) Total Current Assets Total Assets Shareholders Equity Minority Total Equity Long term interest bearing debt Provisions Other long term liabilities	0.8  12/2013  40.0 3.3 19.7 63.0 1.2 14.0 14.5 -5.0 34.7 97.7 62.5 3.5 66.0 -2.8 2.5 12.4	-12.9  12/2014  28.9 2.7 24.4 55.9 2.1 6.5 10.0 -4.5 23.1 79.0 45.6 0.8 46.4 -1.6 3.8 13.7	0.6  12/2015 26.5 2.0 22.7 51.3 12.5 5.7 16.2 -3.2 37.6 88.9 45.9 0.5 46.5 -0.1 3.1 22.6	0.5  12/2016e 24.1 1.8 22.7 48.7 13.9 6.3 14.0 -4.4 38.5 87.2 46.0 0.5 46.5 -1.9 3.2 21.1	0.9  12/2017e 23.2 1.8 22.7 47.7 14.9 6.7 15.0 -2.4 39.0 86.7 46.4 0.5 46.9 -3.5 3.5 20.1	1.5  12/2018e 22.4 1.7 22.7 46.8 14.7 6.7 15.3 -5.0 41.6 88.5 47.5 0.5 48.0 -5.6 3.3 22.1
Change in Net Debt NOPLAT  BALANCE SHEET & OTHER ITEMS (EURm) Net Tangible Assets Net Intangible Assets (incl.Goodwill) Net Financial Assets & Other Total Fixed Assets Inventories Trade receivables Other current assets Cash (-) Total Current Assets Total Assets Shareholders Equity Minority Total Equity Long term interest bearing debt Provisions Other long term liabilities Total Long Term Liabilities	0.8  12/2013  40.0 3.3 19.7 63.0 1.2 14.0 14.5 -5.0 34.7 97.7 62.5 3.5 66.0 -2.8 2.5 12.4 12.0	-12.9  12/2014  28.9 2.7 24.4 55.9 2.1 6.5 10.0 -4.5 23.1 79.0 45.6 0.8 46.4 -1.6 3.8 13.7 15.9	0.6  12/2015 26.5 2.0 22.7 51.3 12.5 5.7 16.2 -3.2 37.6 88.9 45.9 0.5 46.5 -0.1 3.1 22.6 25.6	0.5  12/2016e 24.1 1.8 22.7 48.7 13.9 6.3 14.0 -4.4 38.5 87.2 46.0 0.5 46.5 -1.9 3.2 21.1 22.4	0.9  12/2017e 23.2 1.8 22.7 47.7 14.9 6.7 15.0 -2.4 39.0 86.7 46.4 0.5 46.9 -3.5 3.5 20.1 20.2	1.5  12/2018e 22.4 1.7 22.7 46.8 14.7 6.7 15.3 -5.0 41.6 88.5 47.5 0.5 48.0 -5.6 3.3 22.1 19.9
Change in Net Debt NOPLAT  BALANCE SHEET & OTHER ITEMS (EURm) Net Tangible Assets Net Intangible Assets (incl.Goodwill) Net Financial Assets & Other Total Fixed Assets Inventories Trade receivables Other current assets Cash (-) Total Current Assets Total Assets Shareholders Equity Minority Total Equity Long term interest bearing debt Provisions Other long term liabilities Total Long Term Liabilities Short term interest bearing debt	0.8  12/2013  40.0 3.3 19.7 63.0 1.2 14.0 14.5 -5.0 34.7 97.7 62.5 3.5 66.0 -2.8 2.5 12.4 12.0 10.0	-12.9  12/2014  28.9 2.7 24.4 55.9 2.1 6.5 10.0 -4.5 23.1 79.0 45.6 0.8 46.4 -1.6 3.8 13.7 15.9 11.0	0.6  12/2015 26.5 2.0 22.7 51.3 12.5 5.7 16.2 -3.2 37.6 88.9 45.9 0.5 46.5 -0.1 3.1 22.6 25.6 12.0	0.5  12/2016e 24.1 1.8 22.7 48.7 13.9 6.3 14.0 -4.4 38.5 87.2 46.0 0.5 46.5 -1.9 3.2 21.1 22.4 13.0	0.9  12/2017e 23.2 1.8 22.7 47.7 14.9 6.7 15.0 -2.4 39.0 86.7 46.4 0.5 46.9 -3.5 3.5 20.1 20.2 14.0	1.5  12/2018e 22.4 1.7 22.7 46.8 14.7 6.7 15.3 -5.0 41.6 88.5 47.5 0.5 48.0 -5.6 3.3 22.1 19.9 15.0
Change in Net Debt NOPLAT  BALANCE SHEET & OTHER ITEMS (EURm) Net Tangible Assets Net Intangible Assets (incl.Goodwill) Net Financial Assets & Other Total Fixed Assets Inventories Trade receivables Other current assets Cash (-) Total Current Assets Total Assets Shareholders Equity Minority Total Equity Long term interest bearing debt Provisions Other long term liabilities Total Long Term Liabilities Short term interest bearing debt Trade payables	0.8  12/2013  40.0 3.3 19.7 63.0 1.2 14.0 14.5 -5.0 34.7 97.7 62.5 3.5 66.0 -2.8 2.5 12.4 12.0 10.0 9.2	-12.9  12/2014  28.9 2.7 24.4 55.9 2.1 6.5 10.0 -4.5 23.1 79.0 45.6 0.8 46.4 -1.6 3.8 13.7 15.9 11.0 5.0	0.6  12/2015 26.5 2.0 22.7 51.3 12.5 5.7 16.2 -3.2 37.6 88.9 45.9 0.5 46.5 -0.1 3.1 22.6 25.6 12.0 4.2	0.5  12/2016e 24.1 1.8 22.7 48.7 13.9 6.3 14.0 -4.4 38.5 87.2 46.0 0.5 46.5 -1.9 3.2 21.1 22.4 13.0 4.7	0.9  12/2017e 23.2 1.8 22.7 47.7 14.9 6.7 15.0 -2.4 39.0 86.7 46.4 0.5 46.9 -3.5 3.5 20.1 20.2 14.0 5.0	1.5  12/2018e 22.4 1.7 22.7 46.8 14.7 6.7 15.3 -5.0 41.6 88.5 47.5 0.5 48.0 -5.6 3.3 22.1 19.9 15.0 5.0
Change in Net Debt NOPLAT  BALANCE SHEET & OTHER ITEMS (EURm) Net Tangible Assets Net Intangible Assets (incl.Goodwill) Net Financial Assets & Other Total Fixed Assets Inventories Trade receivables Other current assets Cash (-) Total Current Assets Total Assets Shareholders Equity Minority Total Equity Long term interest bearing debt Provisions Other long term liabilities Short term interest bearing debt Trade payables Other current liabilities	0.8  12/2013  40.0 3.3 19.7 63.0 1.2 14.0 14.5 -5.0 34.7 97.7 62.5 3.5 66.0 -2.8 2.5 12.4 12.0 10.0 9.2 0.5	-12.9  12/2014  28.9 2.7 24.4 55.9 2.1 6.5 10.0 -4.5 23.1 79.0 45.6 0.8 46.4 -1.6 3.8 13.7 15.9 11.0 5.0 0.8	0.6  12/2015 26.5 2.0 22.7 51.3 12.5 5.7 16.2 -3.2 37.6 88.9 45.9 0.5 46.5 -0.1 3.1 22.6 25.6 12.0 4.2 0.6	0.5  12/2016e 24.1 1.8 22.7 48.7 13.9 6.3 14.0 -4.4 38.5 87.2 46.0 0.5 46.5 -1.9 3.2 21.1 22.4 13.0 4.7 0.6	0.9  12/2017e 23.2 1.8 22.7 47.7 14.9 6.7 15.0 -2.4 39.0 86.7 46.4 0.5 46.9 -3.5 3.5 20.1 20.2 14.0 5.0 0.6	1.5  12/2018e 22.4 1.7 22.7 46.8 14.7 6.7 15.3 -5.0 41.6 88.5 47.5 0.5 48.0 -5.6 3.3 22.1 19.9 15.0 5.0 0.6
Change in Net Debt NOPLAT  BALANCE SHEET & OTHER ITEMS (EURm) Net Tangible Assets Net Intangible Assets (incl.Goodwill) Net Financial Assets & Other Total Fixed Assets Inventories Trade receivables Other current assets Cash (-) Total Current Assets Total Assets Shareholders Equity Minority Total Equity Long term interest bearing debt Provisions Other long term liabilities Total Long Term Liabilities Short term interest bearing debt Trade payables	0.8  12/2013  40.0 3.3 19.7 63.0 1.2 14.0 14.5 -5.0 34.7 97.7 62.5 3.5 66.0 -2.8 2.5 12.4 12.0 10.0 9.2	-12.9  12/2014  28.9 2.7 24.4 55.9 2.1 6.5 10.0 -4.5 23.1 79.0 45.6 0.8 46.4 -1.6 3.8 13.7 15.9 11.0 5.0	0.6  12/2015 26.5 2.0 22.7 51.3 12.5 5.7 16.2 -3.2 37.6 88.9 45.9 0.5 46.5 -0.1 3.1 22.6 25.6 12.0 4.2	0.5  12/2016e 24.1 1.8 22.7 48.7 13.9 6.3 14.0 -4.4 38.5 87.2 46.0 0.5 46.5 -1.9 3.2 21.1 22.4 13.0 4.7	0.9  12/2017e 23.2 1.8 22.7 47.7 14.9 6.7 15.0 -2.4 39.0 86.7 46.4 0.5 46.9 -3.5 3.5 20.1 20.2 14.0 5.0	1.5  12/2018e 22.4 1.7 22.7 46.8 14.7 6.7 15.3 -5.0 41.6 88.5 47.5 0.5 48.0 -5.6 3.3 22.1 19.9 15.0 5.0
Change in Net Debt NOPLAT  BALANCE SHEET & OTHER ITEMS (EURm) Net Tangible Assets Net Intangible Assets (incl.Goodwill) Net Financial Assets & Other Total Fixed Assets Inventories Trade receivables Other current assets Cash (-) Total Current Assets Total Assets Shareholders Equity Minority Total Equity Long term interest bearing debt Provisions Other long term liabilities Total Long Term Liabilities Short term interest bearing debt Trade payables Other current liabilities Total Current Liabilities	0.8  12/2013  40.0 3.3 19.7 63.0 1.2 14.0 14.5 -5.0 34.7 97.7 62.5 3.5 66.0 -2.8 2.5 12.4 12.0 10.0 9.2 0.5	-12.9  12/2014  28.9 2.7 24.4 55.9 2.1 6.5 10.0 -4.5 23.1 79.0 45.6 0.8 46.4 -1.6 3.8 13.7 15.9 11.0 5.0 0.8	0.6  12/2015 26.5 2.0 22.7 51.3 12.5 5.7 16.2 -3.2 37.6 88.9 45.9 0.5 46.5 -0.1 3.1 22.6 25.6 12.0 4.2 0.6 16.8	0.5  12/2016e 24.1 1.8 22.7 48.7 13.9 6.3 14.0 -4.4 38.5 87.2 46.0 0.5 46.5 -1.9 3.2 21.1 22.4 13.0 4.7 0.6 18.3	0.9  12/2017e 23.2 1.8 22.7 47.7 14.9 6.7 15.0 -2.4 39.0 86.7 46.4 0.5 46.9 -3.5 3.5 20.1 20.2 14.0 5.0 0.6 19.6	1.5  12/2018e 22.4 1.7 22.7 46.8 14.7 6.7 15.3 -5.0 41.6 88.5 47.5 0.5 48.0 -5.6 3.3 22.1 19.9 15.0 0.6 20.6
Change in Net Debt NOPLAT  BALANCE SHEET & OTHER ITEMS (EURm) Net Tangible Assets Net Intangible Assets (incl.Goodwill) Net Financial Assets & Other Total Fixed Assets Inventories Trade receivables Other current assets Cash (-) Total Current Assets Total Assets Shareholders Equity Minority Total Equity Long term interest bearing debt Provisions Other long term liabilities Total Long Term Liabilities Short term interest bearing debt Trade payables Other current liabilities Total Current Liabilities Total Current Liabilities Total Liabilities and Shareholders' Equity	0.8  12/2013  40.0 3.3 19.7 63.0 1.2 14.0 14.5 -5.0 34.7 97.7 62.5 3.5 66.0 -2.8 2.5 12.4 12.0 10.0 9.2 0.5 19.7 97.7	-12.9  12/2014  28.9 2.7 24.4 55.9 2.1 6.5 10.0 -4.5 23.1 79.0 45.6 0.8 46.4 -1.6 3.8 13.7 15.9 11.0 5.0 0.8 16.7 79.0	0.6  12/2015 26.5 2.0 22.7 51.3 12.5 5.7 16.2 -3.2 37.6 88.9 45.9 0.5 46.5 -0.1 3.1 22.6 25.6 12.0 4.2 0.6 16.8 88.9	0.5  12/2016e 24.1 1.8 22.7 48.7 13.9 6.3 14.0 -4.4 38.5 87.2 46.0 0.5 46.5 -1.9 3.2 21.1 22.4 13.0 4.7 0.6 18.3 87.2	0.9  12/2017e 23.2 1.8 22.7 47.7 14.9 6.7 15.0 -2.4 39.0 86.7 46.4 0.5 46.9 -3.5 3.5 20.1 20.2 14.0 5.0 0.6 19.6 86.7	1.5  12/2018e 22.4 1.7 22.7 46.8 14.7 6.7 15.3 -5.0 41.6 88.5 47.5 0.5 48.0 -5.6 3.3 22.1 19.9 15.0 0.6 20.6 88.5
Change in Net Debt NOPLAT  BALANCE SHEET & OTHER ITEMS (EURm) Net Tangible Assets Net Intangible Assets (incl.Goodwill) Net Financial Assets & Other Total Fixed Assets Inventories Trade receivables Other current assets Cash (-) Total Current Assets Total Assets Shareholders Equity Minority Total Equity Long term interest bearing debt Provisions Other long term liabilities Total Long Term Liabilities Short term interest bearing debt Trade payables Other current liabilities Total Current Liabilities Total Liabilities and Shareholders' Equity Net Capital Employed	0.8  12/2013  40.0 3.3 19.7 63.0 1.2 14.0 14.5 -5.0 34.7 97.7 62.5 3.5 66.0 -2.8 2.5 12.4 12.0 10.0 9.2 0.5 19.7 97.7 83.0	-12.9  12/2014  28.9 2.7 24.4 55.9 2.1 6.5 10.0 -4.5 23.1 79.0 45.6 0.8 46.4 -1.6 3.8 13.7 15.9 11.0 5.0 0.8 16.7 79.0 68.7	0.6  12/2015 26.5 2.0 22.7 51.3 12.5 5.7 16.2 -3.2 37.6 88.9 45.9 0.5 46.5 -0.1 3.1 22.6 25.6 12.0 4.2 0.6 16.8 88.9 80.9	0.5  12/2016e 24.1 1.8 22.7 48.7 13.9 6.3 14.0 -4.4 38.5 87.2 46.0 0.5 46.5 -1.9 3.2 21.1 22.4 13.0 4.7 0.6 18.3 87.2 77.5	0.9  12/2017e 23.2 1.8 22.7 47.7 14.9 6.7 15.0 -2.4 39.0 86.7 46.4 0.5 46.9 -3.5 3.5 20.1 20.2 14.0 5.0 0.6 19.6 86.7 78.7	1.5  12/2018e 22.4 1.7 22.7 46.8 14.7 6.7 15.3 -5.0 41.6 88.5 47.5 0.5 48.0 -5.6 3.3 22.1 19.9 15.0 0.6 20.6 88.5 77.9
Change in Net Debt NOPLAT  BALANCE SHEET & OTHER ITEMS (EURm) Net Tangible Assets Net Intangible Assets (incl.Goodwill) Net Financial Assets & Other Total Fixed Assets Inventories Trade receivables Other current assets Cash (-) Total Current Assets Total Assets Shareholders Equity Minority Total Equity Long term interest bearing debt Provisions Other long term liabilities Total Long Term Liabilities Short term interest bearing debt Trade payables Other current liabilities Total Current Liabilities Total Liabilities and Shareholders' Equity Net Capital Employed Net Working Capital	0.8  12/2013 40.0 3.3 19.7 63.0 1.2 14.0 14.5 -5.0 34.7 97.7 62.5 3.5 66.0 -2.8 2.5 12.4 12.0 10.0 9.2 0.5 19.7 97.7 83.0 6.0	-12.9  12/2014  28.9 2.7 24.4 55.9 2.1 6.5 10.0 -4.5 23.1 79.0 45.6 0.8 46.4 -1.6 3.8 13.7 15.9 11.0 5.0 0.8 16.7 79.0	0.6  12/2015 26.5 2.0 22.7 51.3 12.5 5.7 16.2 -3.2 37.6 88.9 45.9 0.5 46.5 -0.1 3.1 22.6 25.6 12.0 4.2 0.6 16.8 88.9	0.5  12/2016e 24.1 1.8 22.7 48.7 13.9 6.3 14.0 -4.4 38.5 87.2 46.0 0.5 46.5 -1.9 3.2 21.1 22.4 13.0 4.7 0.6 18.3 87.2 77.5 15.5	0.9  12/2017e 23.2 1.8 22.7 47.7 14.9 6.7 15.0 -2.4 39.0 86.7 46.4 0.5 46.9 -3.5 3.5 20.1 20.2 14.0 5.0 0.6 19.6 86.7 78.7 16.6	1.5  12/2018e 22.4 1.7 22.7 46.8 14.7 6.7 15.3 -5.0 41.6 88.5 47.5 0.5 48.0 -5.6 3.3 22.1 19.9 15.0 0.6 20.6 88.5 77.9 16.5
Change in Net Debt NOPLAT  BALANCE SHEET & OTHER ITEMS (EURm) Net Tangible Assets Net Intangible Assets (incl.Goodwill) Net Financial Assets & Other Total Fixed Assets Inventories Trade receivables Other current assets Cash (-) Total Current Assets Total Assets Shareholders Equity Minority Total Equity Long term interest bearing debt Provisions Other long term liabilities Total Long Term Liabilities Short term interest bearing debt Trade payables Other current liabilities Total Current Liabilities Total Liabilities and Shareholders' Equity Net Capital Employed	0.8  12/2013  40.0 3.3 19.7 63.0 1.2 14.0 14.5 -5.0 34.7 97.7 62.5 3.5 66.0 -2.8 2.5 12.4 12.0 10.0 9.2 0.5 19.7 97.7 83.0	-12.9  12/2014  28.9 2.7 24.4 55.9 2.1 6.5 10.0 -4.5 23.1 79.0 45.6 0.8 46.4 -1.6 3.8 13.7 15.9 11.0 5.0 0.8 16.7 79.0 68.7	0.6  12/2015 26.5 2.0 22.7 51.3 12.5 5.7 16.2 -3.2 37.6 88.9 45.9 0.5 46.5 -0.1 3.1 22.6 25.6 12.0 4.2 0.6 16.8 88.9 80.9	0.5  12/2016e 24.1 1.8 22.7 48.7 13.9 6.3 14.0 -4.4 38.5 87.2 46.0 0.5 46.5 -1.9 3.2 21.1 22.4 13.0 4.7 0.6 18.3 87.2 77.5	0.9  12/2017e 23.2 1.8 22.7 47.7 14.9 6.7 15.0 -2.4 39.0 86.7 46.4 0.5 46.9 -3.5 3.5 20.1 20.2 14.0 5.0 0.6 19.6 86.7 78.7	1.5  12/2018e 22.4 1.7 22.7 46.8 14.7 6.7 15.3 -5.0 41.6 88.5 47.5 0.5 48.0 -5.6 3.3 22.1 19.9 15.0 0.6 20.6 88.5 77.9
Change in Net Debt NOPLAT  BALANCE SHEET & OTHER ITEMS (EURm) Net Tangible Assets Net Intangible Assets (incl.Goodwill) Net Financial Assets & Other Total Fixed Assets Inventories Trade receivables Other current assets Cash (-) Total Current Assets Total Assets Shareholders Equity Minority Total Equity Long term interest bearing debt Provisions Other long term liabilities Total Long Term Liabilities Short term interest bearing debt Trade payables Other current liabilities Total Current Liabilities Total Liabilities and Shareholders' Equity Net Capital Employed Net Working Capital	0.8  12/2013 40.0 3.3 19.7 63.0 1.2 14.0 14.5 -5.0 34.7 97.7 62.5 3.5 66.0 -2.8 2.5 12.4 12.0 10.0 9.2 0.5 19.7 97.7 83.0 6.0	-12.9  12/2014 28.9 2.7 24.4 55.9 2.1 6.5 10.0 -4.5 23.1 79.0 45.6 0.8 46.4 -1.6 3.8 13.7 15.9 11.0 5.0 0.8 16.7 79.0 68.7 3.6	0.6  12/2015 26.5 2.0 22.7 51.3 12.5 5.7 16.2 -3.2 37.6 88.9 45.9 0.5 46.5 -0.1 3.1 22.6 25.6 12.0 4.2 0.6 16.8 88.9 80.9 14.0	0.5  12/2016e 24.1 1.8 22.7 48.7 13.9 6.3 14.0 -4.4 38.5 87.2 46.0 0.5 46.5 -1.9 3.2 21.1 22.4 13.0 4.7 0.6 18.3 87.2 77.5 15.5	0.9  12/2017e 23.2 1.8 22.7 47.7 14.9 6.7 15.0 -2.4 39.0 86.7 46.4 0.5 46.9 -3.5 3.5 20.1 20.2 14.0 5.0 0.6 19.6 86.7 78.7 16.6	1.5  12/2018e 22.4 1.7 22.7 46.8 14.7 6.7 15.3 -5.0 41.6 88.5 47.5 0.5 48.0 -5.6 3.3 22.1 19.9 15.0 0.6 20.6 88.5 77.9 16.5
Change in Net Debt NOPLAT  BALANCE SHEET & OTHER ITEMS (EURm) Net Tangible Assets Net Intangible Assets (incl.Goodwill) Net Financial Assets & Other Total Fixed Assets Inventories Trade receivables Other current assets Cash (-) Total Current Assets Total Assets Shareholders Equity Minority Total Equity Long term interest bearing debt Provisions Other long term liabilities Total Long Term Liabilities Short term interest bearing debt Trade payables Other current liabilities Total Current Liabilities Total Current Liabilities Total Liabilities and Shareholders' Equity Net Capital Employed Net Working Capital  GROWTH & MARGINS Sales growth	0.8  12/2013 40.0 3.3 19.7 63.0 1.2 14.0 14.5 -5.0 34.7 97.7 62.5 3.5 66.0 -2.8 2.5 12.4 12.0 10.0 9.2 0.5 19.7 97.7 83.0 6.0	-12.9  12/2014  28.9 2.7 24.4 55.9 2.1 6.5 10.0 -4.5 23.1 79.0 45.6 0.8 46.4 -1.6 3.8 13.7 15.9 11.0 5.0 0.8 16.7 79.0 68.7 3.6	0.6  12/2015  26.5  2.0  22.7  51.3  12.5  5.7  16.2  -3.2  37.6  88.9  45.9  0.5  46.5  -0.1  3.1  22.6  25.6  12.0  4.2  0.6  16.8  88.9  80.9  14.0	0.5  12/2016e 24.1 1.8 22.7 48.7 13.9 6.3 14.0 -4.4 38.5 87.2 46.0 0.5 46.5 -1.9 3.2 21.1 22.4 13.0 4.7 0.6 18.3 87.2 77.5 15.5	0.9  12/2017e 23.2 1.8 22.7 47.7 14.9 6.7 15.0 -2.4 39.0 86.7 46.4 0.5 46.9 -3.5 3.5 20.1 20.2 14.0 5.0 0.6 19.6 86.7 78.7 16.6	1.5  12/2018e 22.4 1.7 22.7 46.8 14.7 6.7 15.3 -5.0 41.6 88.5 47.5 0.5 48.0 -5.6 3.3 22.1 19.9 15.0 5.0 0.6 20.6 88.5 77.9 16.5
Change in Net Debt NOPLAT  BALANCE SHEET & OTHER ITEMS (EURm) Net Tangible Assets Net Intangible Assets (incl.Goodwill) Net Financial Assets & Other Total Fixed Assets Inventories Trade receivables Other current assets Cash (-) Total Current Assets Total Assets Shareholders Equity Minority Total Equity Long term interest bearing debt Provisions Other long term liabilities Total Long Term Liabilities Short term interest bearing debt Trade payables Other current liabilities Total Current Liabilities Total Liabilities and Shareholders' Equity Net Capital Employed Net Working Capital  GROWTH & MARGINS Sales growth EBITDA (adj.)* growth	0.8  12/2013 40.0 3.3 19.7 63.0 1.2 14.0 14.5 -5.0 34.7 97.7 62.5 3.5 66.0 -2.8 2.5 12.4 12.0 10.0 9.2 0.5 19.7 97.7 83.0 6.0  12/2013 168.1% 687.6%	-12.9  12/2014 28.9 2.7 24.4 55.9 2.1 6.5 10.0 -4.5 23.1 79.0 45.6 0.8 46.4 -1.6 3.8 13.7 15.9 11.0 5.0 0.8 16.7 79.0 68.7 3.6	0.6  12/2015 26.5 2.0 22.7 51.3 12.5 5.7 16.2 -3.2 37.6 88.9 45.9 0.5 46.5 -0.1 3.1 22.6 25.6 12.0 4.2 0.6 16.8 88.9 80.9 14.0  12/2015 -67.0% n.m.	0.5  12/2016e 24.1 1.8 22.7 48.7 13.9 6.3 14.0 -4.4 38.5 87.2 46.0 0.5 46.5 -1.9 3.2 21.1 22.4 13.0 4.7 0.6 18.3 87.2 77.5 15.5	0.9  12/2017e 23.2 1.8 22.7 47.7 14.9 6.7 15.0 -2.4 39.0 86.7 46.4 0.5 46.9 -3.5 3.5 20.1 20.2 14.0 5.0 0.6 19.6 86.7 78.7 16.6	1.5  12/2018e 22.4 1.7 22.7 46.8 14.7 6.7 15.3 -5.0 41.6 88.5 47.5 0.5 48.0 -5.6 3.3 22.1 19.9 15.0 0.6 20.6 88.5 77.9 16.5  12/2018e 19.0% 6.5%
Change in Net Debt NOPLAT  BALANCE SHEET & OTHER ITEMS (EURm) Net Tangible Assets Net Intangible Assets (incl.Goodwill) Net Financial Assets & Other Total Fixed Assets Inventories Trade receivables Other current assets Cash (-) Total Current Assets Total Assets Shareholders Equity Minority Total Equity Long term interest bearing debt Provisions Other long term liabilities Total Long Term Liabilities Short term interest bearing debt Trade payables Other current liabilities Total Current Liabilities Total Liabilities and Shareholders' Equity Net Capital Employed Net Working Capital  GROWTH & MARGINS Sales growth EBITDA (adj.)* growth EBITDA (adj.)* growth	0.8  12/2013 40.0 3.3 19.7 63.0 1.2 14.0 14.5 -5.0 34.7 97.7 62.5 3.5 66.0 -2.8 2.5 12.4 12.0 10.0 9.2 0.5 19.7 97.7 83.0 6.0  12/2013 168.1% 687.6% -49.8%	-12.9  12/2014 28.9 2.7 24.4 55.9 2.1 6.5 10.0 -4.5 23.1 79.0 45.6 0.8 46.4 -1.6 3.8 13.7 15.9 11.0 5.0 0.8 16.7 79.0 68.7 3.6  12/2014 -14.0% n.m. n.m.	0.6  12/2015 26.5 2.0 22.7 51.3 12.5 5.7 16.2 -3.2 37.6 88.9 45.9 0.5 46.5 -0.1 3.1 22.6 25.6 12.0 4.2 0.6 16.8 88.9 80.9 14.0  12/2015 -67.0% n.m. n.m.	0.5  12/2016e 24.1 1.8 22.7 48.7 13.9 6.3 14.0 -4.4 38.5 87.2 46.0 0.5 46.5 -1.9 3.2 21.1 22.4 13.0 4.7 0.6 18.3 87.2 77.5 15.5	0.9  12/2017e 23.2 1.8 22.7 47.7 14.9 6.7 15.0 -2.4 39.0 86.7 46.4 0.5 46.9 -3.5 3.5 20.1 20.2 14.0 5.0 0.6 19.6 86.7 78.7 16.6  12/2017e 27.4% -2.5% 80.6%	1.5  12/2018e 22.4 1.7 22.7 46.8 14.7 6.7 15.3 -5.0 41.6 88.5 47.5 0.5 48.0 -5.6 3.3 22.1 19.9 15.0 0.6 20.6 88.5 77.9 16.5  12/2018e 19.0% 6.5% 61.5%
Change in Net Debt NOPLAT  BALANCE SHEET & OTHER ITEMS (EURm) Net Tangible Assets Net Intangible Assets (incl.Goodwill) Net Financial Assets & Other Total Fixed Assets Inventories Trade receivables Other current assets Cash (-) Total Current Assets Total Assets Shareholders Equity Minority Total Equity Long term interest bearing debt Provisions Other long term liabilities Total Long Term Liabilities Short term interest bearing debt Trade payables Other current liabilities Total Current Liabilities Total Liabilities and Shareholders' Equity Net Capital Employed Net Working Capital  GROWTH & MARGINS Sales growth EBITDA (adj.)* growth	0.8  12/2013 40.0 3.3 19.7 63.0 1.2 14.0 14.5 -5.0 34.7 97.7 62.5 3.5 66.0 -2.8 2.5 12.4 12.0 10.0 9.2 0.5 19.7 97.7 83.0 6.0  12/2013 168.1% 687.6%	-12.9  12/2014 28.9 2.7 24.4 55.9 2.1 6.5 10.0 -4.5 23.1 79.0 45.6 0.8 46.4 -1.6 3.8 13.7 15.9 11.0 5.0 0.8 16.7 79.0 68.7 3.6	0.6  12/2015 26.5 2.0 22.7 51.3 12.5 5.7 16.2 -3.2 37.6 88.9 45.9 0.5 46.5 -0.1 3.1 22.6 25.6 12.0 4.2 0.6 16.8 88.9 80.9 14.0  12/2015 -67.0% n.m.	0.5  12/2016e 24.1 1.8 22.7 48.7 13.9 6.3 14.0 -4.4 38.5 87.2 46.0 0.5 46.5 -1.9 3.2 21.1 22.4 13.0 4.7 0.6 18.3 87.2 77.5 15.5	0.9  12/2017e 23.2 1.8 22.7 47.7 14.9 6.7 15.0 -2.4 39.0 86.7 46.4 0.5 46.9 -3.5 3.5 20.1 20.2 14.0 5.0 0.6 19.6 86.7 78.7 16.6	1.5  12/2018e 22.4 1.7 22.7 46.8 14.7 6.7 15.3 -5.0 41.6 88.5 47.5 0.5 48.0 -5.6 3.3 22.1 19.9 15.0 0.6 20.6 88.5 77.9 16.5  12/2018e 19.0% 6.5%





	Daldrup	& Soeh	ne: Summar	v tables
--	---------	--------	------------	----------

GROWTH & MARGINS	12/2013	40/0044	40/004F	40/0040-	40/0047-	40/0040-
Net Profit growth	12/2013 -86.6%	<b>12/2014</b> <i>n.m.</i>	<b>12/2015</b> n.m.	<b>12/2016e</b> -86.9%	<b>12/2017e</b> 799.1%	<b>12/2018e</b> 153.0%
	-86.6%			-86.9%	799.1% 799.1%	153.0%
EPS adj. growth DPS adj. growth	-00.076	n.m.	n.m.	-00.970	799.170	155.0%
EBITDA (adj)* margin	8.5%	n.m.	26.1%	15.2%	11.6%	10.4%
· · · ·	1.9%	-35.2%	4.6%	2.3%	3.3%	4.5%
EBITA (adj)* margin	1.9%		4.6% 4.6%	2.3%	3.3%	4.5% 4.5%
EBIT (adj)* margin	1.9%	n.m.	4.0%	2.3%	3.3%	4.5%
RATIOS	12/2013	12/2014	12/2015	12/2016e	12/2017e	12/2018e
Net Debt/Equity	0.0	0.1	0.2	0.1	0.2	0.1
Net Debt/EBITDA	0.4	-0.8	1.9	1.4	1.8	0.9
Interest cover (EBITDA/Fin.interest)	9.7	n.m.	5.8	6.0	5.8	7.8
Capex/D&A	49.5%	10.6%	16.6%	34.9%	71.8%	67.1%
Capex/Sales	3.3%	2.5%	3.6%	4.5%	6.0%	4.0%
NWC/Sales	9.9%	7.0%	81.1%	50.0%	42.0%	35.0%
ROE (average)	0.4%	-30.1%	0.8%	0.1%	0.9%	2.4%
ROCE (adj.)	1.6%	-36.6%	1.3%	1.2%	2.2%	3.6%
WACC	7.5%	7.5%	7.5%	7.5%	7.5%	7.5%
ROCE (adj.)/WACC	0.2	-4.9	0.2	0.2	0.3	0.5
PER SHARE DATA (EUR)***	12/2013	12/2014	12/2015	12/2016e	12/2017e	12/2018e
Average diluted number of shares	5.4	5.4	5.4	5.4	5.4	5.4
EPS (reported)	0.04	-2.99	0.07	0.01	0.08	0.20
EPS (adj.)	0.04	-2.99	0.07	0.01	0.08	0.20
BVPS	11.48	8.38	8.44	8.45	8.53	8.74
DPS	0.00	0.00	0.00	0.00	0.00	0.00
VALUATION	12/2013	12/2014	12/2015	12/2016e	12/2017e	12/2018e
EV/Sales	1.2	1.4	3.2	1.6	1.3	1.0
EV/EBITDA	14.1	n.m.	12.3	10.6	11.5	10.0
EV/EBITDA (adj.)*	14.1	n.m.	12.3	10.6	11.5	10.0
EV/EBITA	63.5	-3.9	68.9	69.8	40.6	23.4
EV/EBITA (adj.)*	63.5	-3.9	68.9	69.8	40.6	23.4
EV/EBIT	63.5	n.m.	68.9	69.8	40.6	23.4
EV/EBIT (adj.)*	63.5	n.m.	68.9	69.8	40.6	23.4
P/E (adj.)	n.m.	n.m.	n.m.	n.m.	n.m.	39.1
P/BV	1.1	1.4	1.0	0.9	0.9	0.9
Total Yield Ratio	0.0%	0.0%	0.0%	0.0%	0.0%	0.0%
EV/CE	1.5	2.0	1.3	1.2	1.3	1.2
OpFCF yield	-1.9%	3.4%	-39.9%	4.9%	-3.3%	8.5%
OpFCF/EV	-1.7%	3.1%	-32.7%	4.1%	-2.7%	7.5%
Payout ratio	0.0%	0.0%	0.0%	0.0%	0.0%	0.0%
Dividend yield (gross)	0.0%	0.0%	0.0%	0.0%	0.0%	0.0%
EV AND MKT CAP (EURm)	12/2013	12/2014	12/2015	12/2016e	12/2017e	12/2018e
Price** (EUR) Outstanding number of shares for main stock	12.35	12.05	8.29	7.77 5.4	7.97	7.97
•	5.4	5.4	5.4	5.4	5.4	5.4
Total Market Cap	67	66	45	42	43	43
Net Debt	2	5	9	7	8	4
o/w Cash & Marketable Securities (-)	-5	-5	-3	-4	-2	-5
o/w Gross Debt (+)	7	9	12	11	11	9
	4	4	4	4	4	4
Other EV components Enterprise Value (EV adj.)	4 73	1 72	1 55	1 50	1 53	1 49

Source: Company, equinet Bank estimates.

#### Notes

Sector: Alternative Energy/Renewable Energy Equipment

Company Description: Daldrup & Söhne AG engages in the provision of drilling and environmental services. It operates through the following business area: Geothermics, Water Procurement£pv£ Environment, Development, and Services£pv£ and Raw Materials and Exploration. The Geothermics business area provides drilling services for near-surface and deep geothermics. The Water Procurement business area processes dry, direct circulation, airlift, and hammer drilling of wells for the procurement of drinking, service, medicinal, mineral, boiler-feed, and cooling water. The Environment, Development, and Services business area comprises of hydraulic clean-up of contaminated sites£pv£ drilling of gas extraction wells for recovering waste dump gas£pv£ groundwater quality measuring points and water cleansing plants£pv£ and mobile environmental analysis. The Raw Materials and Exploration business area includes exploratory



<sup>\*</sup> Where EBITDA (adj.) or EBITA (adj)= EBITDA (or EBITA) -/+ Non Recurrent Expenses/Income and where EBIT (adj)= EBIT-/+ Non Recurrent Expenses/Income - PPA amortisation \*\*Price (in local currency): Fiscal year end price for Historical Years and Current Price for current and forecasted years



# **Recommendations and Disclosures**

25Energy         Rixgar         4,00         Buy         27.35           45C         Menienietz         3,50         Buy         7.7           Aareal Bank         Haßler         37.00         Noutral           Adpepper         Hellmann         33.00         Noutral           Ader Modemarkte         Josef son         8.90         Buy         7           ALER Real Easte         Haßler         16.00         Buy         7           Allianz         Haßler         17.00         Buy         7           Attron         Mennietz         18.00         Buy         7           Bayer         Mennietz         18.00         Buy         7           Biotest         Mennietz         18.00         Buy         7           Biotest         Mennietz         18.00         Buy         7           Burder         18.00         Buy         7           Burder         19.00         Noutral         23           Comir         20         Buy         7           Burder         18.00         Buy         7           Burder         19.00         Noutral         23           Comir         18.00	Coverage	Analyst	Target	Rating	Disc.	
Aareal Bank         Häßler         37.00         Neutral           Adpepper         Heilmann         3.00         Buy         2/3           adiads         Josefson         8.90         Neutral         7           ADLER Real Estate         Häßler         16.00         Buy         7           ADLER Real Estate         Häßler         175.00         Buy         23           Allianz         Häßler         175.00         Buy         23           Akel Springer         Josefson         51.00         Buy         7           Bb Biotesh         Memietz         52.00         Buy         27           Bb Biotesh         Memietz         15.00         Buy         27           BMW         Schuldt         96.00         Accumulate         21           Cent         Droste         22.50         Buy         273           BMW         Schuldt         25.00         Buy         273           Errorition         Josefson         33.00         Accumulate         273           Dalimice AG         Schuldt         83.00         Buy         273/5           Damire AD         Becker         9.50         Buy         273/5	2GEnergy	Rüzgar	24.00	Buy	2/3/5	
Adpepper         Heilmann         3.00         Buy         2/3           adidas         Josefson         139.00         Neutral           ADLER Real Est ate         Häßler         16.00         Buy         7           ALIATON         Sen         4.00         Neutral         2/3           AliAtron         Sen         4.00         Neutral         2/3           Asel Springer         Josefson         51.00         Neutral         28-2           Bayer         Miemietz         18.00         Buy         7           Blotest         Miemietz         18.00         Buy         2/3           BMW         Schuldt         96.00         Accumulate         2-25           Centi         Droste         22.50         Buy         2-7           Blotest         Häßler         10.00         Neutral         2-0           Comdract         Häßler         10.00         Accumulate         2-1           Comdract         Häßler         10.00         Neutral         2-1           Comdract         Häßler         7.00         Neutral         2-1           Comdract         Häßler         10.00         Neutral         2-1	4SC	Miemietz	3.50	Buy	7	
adidas         Josefson         139.00         Neutral           Adler Modemaerkte         Josefson         8.90         Buy         7           ADLER Real Eat ate         Häßler         16.00         Buy         2           Alktron         Sen         4.00         Neutral         2/3           Allanz         Häßler         175.00         Buy         2           Assel Springer         Josefson         510.00         Neutral         2           Bayer         Miemietz         18.00         Buy         7           Biblotesh         Memietz         18.00         Buy         2/3           BMW         Schuldt         98.00         Accumulate         2           Cenit         Droste         22.50         Buy         2/3           Commerzbank         Häßler         7.50         Neutral         2           Commerzbank         Häßler         7.50         Neutral         2           Commerzbank         Häßler         7.50         Neutral         2           Commerzbank         Häßler         7.50         Neutral         2         2         3           Commerzbank         Häßler         1.50         Neutral	Aareal Bank		37.00	Neutral		
Adder Modemaerkte         Josef son         8.90         Buy         7           ADLER Real Estate         Häßler         16.00         Buy           Aktrton         Sen         4.00         Neutral         2/3           Allianz         Häßler         175.00         Buy         Act Springer           Axel Springer         Jösef son         5.00         Neutral           Bablosch         Memietz         18.00         Buy         7           Bibtoesh         Miemietz         18.00         Buy         7           Cenit         Orost         22.50         Buy         2/3           BMW         Schuldt         25.00         Neutral         2/3           Cominerbank         Häßler         10.00         Neutral         2/3           Cominental         Schuldt         225.00         Buy         2/2         2           Cominental         Schuldt         33.00         Accumulate         2/3         3         3         2         2         2/3         5         3         9         2/3         5         5         9         2/3         5         5         9         2/3         5         5         9         9         <	Ad pepper	Heilmann	3.00	Buy	2/3	
ADLER Real Estate         HáBüer         16.00         Buy           Alktron         Sen         4.00         Neutral         2/3           Alktron         Sen         4.00         Neutral         2/3           Akal Springer         Josef son         51.00         Neutral           Bayer         Miemietz         118.00         Buy         7           Biotest         Miemietz         18.00         Buy         2/3           BMW         Schuldt         96.00         Accumulate         2/3           Cominer Commerzbank         Häßler         10.00         Neutral         Commerzbank         Commerzbank         Häßler         7.50         Neutral         Commerzbank         Commerzbank         Häßler         7.50         Neutral         Commerzbank         Commerzbank         Häßler         7.50         Neutral         Commerzbank         Accumulate         2/3         Damiter An         Schuldt         2200         Buy         2/3         Damiter An         Schuldt         8300         Buy         2/3         Justach An         Accumulate         Accumulate         Accumulate         Accumulate         Accumulate         Accumulate         Accumulate         Autral         Autral         Autral         Ac			139.00	Neutral		
Aixtron         Sen         4.00         Neutral         2/3           Allianz         Häßler         175.00         Buy           Axel Springer         Josefson         51.00         Neutral           Bayer         Miemietz         18.00         Buy         7           Bellotesh         Miemietz         18.00         Buy         7           Biblotesh         Miemietz         18.00         Buy         2/3           BMW         Schuldt         96.00         Accumulate           Continental         Oroste         22.50         Buy           Commerzbank         Häßler         7.50         Neutral           Continental         Schuldt         225.00         Buy           CTS Eventin         Josefson         33.00         Accumulate         2/3           Daimler AG         Schuldt         83.00         Buy         2/3/5           Demitre         Mayer         4.50         Buy         2/3/5           Demitre         Mayer         4.50         Buy         2/3/5           Deutsche Boerse         Häßler         79.00         Neutral         2/3/5           Deutsche Brosse         Häßler         11.00         Neu	Adler Modemaerkte	Josefson	8.90	Buy	7	
Allianz Azel Springer	ADLER Real Estate	Häßler	16.00	Buy		
Axel Springer         Josefson         51.00         Neutral           Bayer         Mlemietz         118.00         Buy         7           Biotest         Mlemietz         52.00         Buy         7           Biotest         Miemietz         18.00         Buy         2/3           BMW         Schuldt         96.00         Accumulate         2/3           Cenit         Droste         22.50         Buy         2           Commerzbank         Häßler         7.50         Neutral         Commerzbank           Comtinental         Schuldt         225.00         Buy         2/3           Cottseventim         Josefson         33.00         Accumulate         2/3           Daimier AG         Schuldt         83.00         Buy         2/3/5           Daimier AG         Schuldt         83.00         Buy         2/3/5           Demire         Becker         9.50         Buy         2/3/5           Demire         Mayer         4.50         Buy         2/3/5           Demire Bank         Häßler         79.00         Neutral         Publisher           Demire Bank         Häßler         11.30         Accumulate         Publi	Aixtron	Sen	4.00	Neutral	2/3	
Bayer         Miemietz         118.00         Buy         7           BB Biotech         Miemietz         52.00         Buy         7           Biotest         Miemietz         18.00         Buy         273           BMW         Schuldt         96.00         Accumulate           Conti         Droste         22.50         Buy           Comtinect         Häßler         10.00         Neutral           Comtinental         Schuldt         225.00         Buy           Cottinental         Schuldt         83.00         Buy           CYSteventim         Josefson         33.00         Accumulate           CytotodolsAG         Helimann         11.50         Accumulate         2/3           Daldrup & Seenne         Becker         9.50         Buy         2/3/5           Demire         Mayer         4.50         Buy         2/3/5           Deutsche Boerse         Häßler         22.00         Buy           Deutsche Boerse         Häßler         79.00         Neutral           Deutsche Boerse         Häßler         11.30         Accumulate           Deutsche Boerse         Häßler         11.30         Accumulate	Allianz	Häßler	175.00	Buy		
BB biotech         Miemietz         52.00         Buy         7           Biotest         Miemietz         18.00         Buy         2/3           BMW         Schuldt         96.00         Accumulate           Centi         Droste         22.50         Buy           Comfirect         Häßler         10.00         Neutral           Commerzbank         Häßler         17.50         Neutral           Continental         Schuldt         225.00         Buy           CTS Eventim         Josefson         33.00         Accumulate           CytotoolsAG         Heilmann         11.50         Accumulate           CytotoolsAG         Becker         9.50         Buy         2/3           Daldrup & Soehne         Becker         9.50         Buy         2/3           Deutsche Bank         Häßler         2.90         Buy         2/3           Deutsche Pandbrierbank         Häßler         2.90         Neutral           Deutsche Backer Häßler         19.00         Neutral         Leutsche Tendbrierbank         11.00         Accumulate           Deutsche Telekom         Sen         15.50         Neutral         Leutsche Tendbrierbank         18.00         Neutral <td>Axel Springer</td> <td>Josefson</td> <td>51.00</td> <td>Neutral</td> <td></td> <td></td>	Axel Springer	Josefson	51.00	Neutral		
Biolest	Bayer	Miemietz	118.00	Buy		
BMW         Schuldt         96.00         Accumulate           Cenit         Droste         22.50         Buy           comdirect         Häßler         10.00         Neutral           Commerzbank         Häßler         7.50         Neutral           Continental         Schuldt         225.00         Buy           CTS Eventim         Josefson         33.00         Accumulate         2/3           Daimler AG         Schuldt         83.00         Buy         2/3/5           Demire         Meyer         4.50         Buy         2/3/5           Demire         Mayer         4.50         Buy         2/3/5           Deutsche Bank         Häßler         22.00         Buy         2/3/5           Deutsche Berres         Häßler         79.00         Neutral         4.00         Accumulate           Deutsche Prandbrierbank         Häßler         113.0         Accumulate         4.00         Neutral	BB Biotech	Miemietz	52.00	Buy	7	
Cenit         Droste         22.50         Buy           comdirect         Häßler         10.00         Neutral           Comtinental         Schuldt         225.00         Buy           Continental         Schuldt         225.00         Buy           CTS Eventim         Josef son         33.00         Accumulate           Cytotolo3AC         Helimann         11.50         Accumulate           Dalminer AG         Schuldt         83.00         Buy           Dalminer AG         Schuldt         83.00         Buy           Delmice         Mayer         4.50         Buy           Delmische Bank         Häßler         22.00         Buy           Deutsche Boorse         Häßler         79.00         Neutral           Deutsche EuroShop         Mayer         42.00         Accumulate           Deutsche Flandbriefbank         Häßler         11.30         Accumulate           Deutsche Plandbriefbank         Häßler         17.00         Neutral           Filingklinger         Schuldt         17.00         Neutral           Pillisch         Sen         41.00         Neutral           Elringklinger         Schuldt         17.00         Neutral </td <td>Biotest</td> <td>Miemietz</td> <td>18.00</td> <td>Buy</td> <td>2/3</td> <td></td>	Biotest	Miemietz	18.00	Buy	2/3	
comdirect         Häßler         10.00         Neutral           Commerzbank         Häßler         7.50         Neutral           Continental         Schuldt         225.00         Buy           CTS Eventim         Josef son         33.00         Accumulate           CytotoloIsAG         Heilmann         11.50         Accumulate           Opaldrup & Soehne         Becker         9.50         Buy         2/3/5           Demire         Mayer         4.50         Buy         2/3/5           Deutsche Bank         Häßler         22.00         Buy         2/3/5           Deutsche Boerse         Häßler         22.00         Buy         2/3/5           Deutsche EuroShop         Mayer         42.00         Accumulate           Deutsche EuroShop         Mayer         42.00         Accumulate           Deutsche EuroShop         Mayer         41.00         Neutral           Deutsche EuroShop         Mayer         42.00         Accumulate           Deutsche EuroShop         Mayer         42.00         Accumulate           Deutsche Dersen         15.50         Neutral         2/3           Jerilische         Sen         15.50         Neutral	BMW	Schuldt	96.00	Accumulate		
Commerzbank         Häßler         7.50         Neutral           Continental         Schuldt         225.00         Buy           CTS Eventim         Josef son         33.00         Accumulate           CytotolsAG         Hellmann         11.50         Accumulate         2/3           Daimler AG         Schuldt         83.00         Buy         2/3/5           Demire         Mayer         4.50         Buy         2/3/5           Deutsche Bank         Häßler         79.00         Neutral         Publisher           Deutsche Boerse         Häßler         79.00         Neutral         Publisher           Deutsche Boerse         Häßler         79.00         Neutral         Publisher           Deutsche Telekom         Sen         15.50         Neutral           Deutsche Pfandbriefbank         Häßler         11.30         Accumulate           Drillisch         Sen         15.50         Neutral           Filingklinger         Schuldt         17.00         Neutral           Elringklinger         Schuldt         17.00         Neutral           Elringklinger         Schuldt         17.00         Neutral           Elringklinger         18.00 <t< td=""><td>Cenit</td><td>Droste</td><td>22.50</td><td>Buy</td><td></td><td></td></t<>	Cenit	Droste	22.50	Buy		
Continental         Schuldt         225.00         Buy           CTS Eventim         Josefson         33.00         Accumulate           CytotoloSAG         Heilmann         11.50         Accumulate           CytotoloSAG         Heilmann         11.50         Accumulate           Daldrup & Soehne         Becker         9.50         Buy         2/3/5           Demire         Mayer         4.50         Buy           Deut sche Borse         Häßler         79.00         Neutral           Deut sche Borse         Häßler         79.00         Neutral           Deut sche Prandbriefbank         Häßler         11.30         Accumulate           Deut sche Prandbriefbank         Häßler         11.30         Accumulate           Deut sche Prandbriefbank         Häßler         11.30         Accumulate           Deut sche Prandbriefbank         Häßler         11.00         Neutral           Deut sche Prandbriefbank         Häßler         11.00         Neutral           Deut sche Prandbriefbank         Sen         41.00         Neutral           Elringklinger         Schuldt         17.00         Neutral         2/3           Elringklinger         Schuldt         17.00         Neu	comdirect	Häßler	10.00	Neutral		
CTS Eventrim         Josef son         33.00         Accumulate           CytotoolsAG         Heilmann         11.50         Accumulate         2/3           Daimler AG         Schuldt         83.00         Buy         2/3/5           Damiler AG         Schuldt         83.00         Buy         2/3/5           Demire         Mayer         4.50         Buy         2/3/5           Deutsche Bank         Häßler         22.00         Buy         Leville           Deutsche Boerse         Häßler         79.00         Neutral         Leucunulate         Leucunulate	Commerzbank	Häßler	7.50	Neutral		
CytotoolsAG         Heilmann         11.50         Accumulate         2/3           Daimler AG         Schuldt         83.00         Buy         2/3/5           Daidrup & Soehne         Becker         9.50         Buy         2/3/5           Demire         Mayer         4.50         Buy         2/3/5           Deut sche Bank         Häßler         79.00         Neutral         Deutsche Bank         Häßler         79.00         Neutral           Deut sche Bank         Häßler         11.30         Accumulate         Leben Bank         40.00         Accumulate         Leben Bank         Leben Bank	Continental	Schuldt	225.00	Buy		
Daimler AG         Schuldt         83.00         Buy         2/3/5           Damire         Mayer         4.50         Buy         2/3/5           Demire         Mayer         4.50         Buy         2/3/5           Deut sche Bank         Häßler         22.00         Buy         200           Deut sche Boerse         Häßler         79.00         Neutral         400           Deut sche EuroShop         Mayer         42.00         Accumulate         400           Deut sche EuroShop         Mayer         42.00         Accumulate         400         40	CTS Eventim	Josefson	33.00	Accumulate		
Daldrup & Soehne         Becker         9.50         Buy         2/3/5           Demire         Mayer         4.50         Buy           Deut sche Bank         Häßler         22.00         Buy           Deut sche Boerse         Häßler         79.00         Neutral           Deut sche EuroShop         Mayer         42.00         Accumulate           Deut sche Pfandbrief bank         Häßler         11.30         Accumulate           Deut sche Pfandbrief bank         Häßler         11.30         Accumulate           Deut sche Felekom         Sen         15.50         Neutral           Deut sche Telekom         Sen         15.50         Neutral           Elitightinger         Schuldt         17.00         Neutral           Elitightinger         Schuldt         17.00         Neutral           Elitightinger         Schuldt         17.00         Neutral           Elitightinger         Schuldt         17.00         Neutral         2/3           Epigenomics AG         Milemietz         4.81         Neutral         2/3           Euromicron AG         Droste         13.00         Buy         2           Fierratum         Häßler         20.00         Buy	CytotoolsAG	Heilmann	11.50	Accumulate	2/3	
Demire         Mayer         4.50         Buy           Deutsche Bank         Häßler         22.00         Buy           Deutsche Boerse         Häßler         79.00         Neutral           Deutsche EroShop         Mayer         42.00         Accumulate           Deutsche Pfandbriefbank         Häßler         11.30         Accumulate           Deutsche Telekom         Sen         15.50         Neutral           Drillisch         Sen         41.00         Neutral           ElringKlinger         Schuldt         17.00         Neutral           elumeo SE         Josef son         9.60         Buy           Epigenomics AG         Miemietz         4.81         Neutral         2/3           Euromicron AG         Droste         13.00         Buy         2/3           Ferratum         Häßler         20.00         Buy         2           Flechmann         Hellmann         58.00         Reduce           Freenet         Sen         36.00         Buy         2           Fuchs Petrolub         Hinkel         47.00         Accumulate         2/3/5           Gerry Weber         Josef son         9.50         Reduce	Daimler AG	Schuldt	83.00	Buy		
Deut sche Bank         Häßler         22.00         Buy           Deut sche Boerse         Häßler         79.00         Neutral           Deut sche Boerse         Häßler         79.00         Neutral           Deut sche EuroShop         Mayer         42.00         Accumulate           Deut sche Plandbriefbank         Häßler         11.30         Accumulate           Deut sche Telekom         Sen         15.50         Neutral           Drillisch         Sen         41.00         Neutral           Elringklinger         Schuldt         17.00         Neutral           Elringklinger         Schuldt         17.00         Neutral           Elringklinger         Schuldt         17.00         Neutral           Elringklinger         Schuldt         17.00         Neutral           Elmanch         Miemietz         4.81         Neutral         2/3           Eiringklinger         Josefson         9.60         Buy         2/3/5           EpigenomicsAG         Miemietz         4.81         Neutral         2/3/5           Eiringklinger         40.00         Buy         2/3/5           Ferratum         Häßler         40.00         Buy         2/3/5	Daldrup & Soehne	Becker	9.50	Buy	2/3/5	
Deut sche Boerse         Häßler         79.00         Neutral           Deut sche EuroShop         Mayer         42.00         Accumulate           Deut sche Pfandbriefbank         Häßler         11.30         Accumulate           Deut sche Telekom         Sen         15.50         Neutral           Drillisch         Sen         41.00         Neutral           Biringklinger         Schuldt         17.00         Neutral           elumeo SE         Josefson         9.60         Buy           Epigenomics AG         Miemietz         4.81         Neutral         2/3           Euromicron AG         Droste         13.00         Buy         2/3/5           Ferratum         Häßler         20.00         Buy         2/3/5           Fiertatum         Häßler         20.00         Buy         2           Fierenet         Sen         36.00         Buy         2           Fierratum         Häßler         47.00         Accumulate         2           Gerry Weber         Josefson         9.50         Reduce         2           Ferreatum         Becker         21.67         Neutral         2/3/5           GFT-Technologies         Droste	Demire	Mayer	4.50	Buy		
Deutsche EuroShop         Mayer         42.00         Accumulate           Deut sche Pf andbrief bank         Häßler         11.30         Accumulate           Deut sche Pf andbrief bank         Sen         15.50         Neutral           Drillisch         Sen         41.00         Neutral           EringKlinger         Schuldt         17.00         Neutral           Elringklinger         Schuldt         17.00         Neutral           Ejingenomics AG         Miemietz         4.81         Neutral         2/3           Euromicron AG         Droste         13.00         Buy         2/3/5           Ferratum         Häßler         20.00         Buy         2/3/5           Ferratum         Heilmann         58.00         Reduce           Freenet         Sen         36.00         Buy         2           Fuchs Petrolub         Hinkel         47.00         Accumulate         2           Gersco         Becker         21.67         Neutral         2/3/5           Gerstologies         Droste         28.00         Buy         2/3           Grand City Properties         Häßler         16.00         Neutral           Hugo Boss         Josefson	Deut sche Bank	Häßler	22.00	Buy		
Deutsche Pfandbrierbank         Häßler         11.30         Accumulate           Deut sche Telekom         Sen         15.50         Neutral           Drillisch         Sen         41.00         Neutral           BringKlinger         Schuldt         17.00         Neutral           elumeo SE         Josefson         9.80         Buy           EpigenomicsAG         Miemietz         4.81         Neutral         2/3           Euromicron AG         Droste         13.00         Buy         2/3/5           Ferratum         Häßler         20.00         Buy         2/3/5           Fielmann         Heilmann         58.00         Reduce         2           Freenet         Sen         36.00         Buy         2           FluchsPetrolub         Hinkel         47.00         Accumulate         2           Gersco         Becker         21.67         Neutral         2/3/5           GFTTechnologies         Droste         28.00         Buy         2/3/5           Gfrand City Properties         Häßler         10.00         Neutral           Hanover Re         Häßler         10.00         Buy         7           Hypoport AG         Häßler<	Deut sche Boerse	Häßler	79.00	Neutral		
Deutsche Telekom         Sen         15.50         Neutral           Drillisch         Sen         41.00         Neutral           ElringKlinger         Schuldt         17.00         Neutral           elumeo SE         Josef son         9.60         Buy           Epigenomics AG         Miemietz         4.81         Neutral         2/3           Epigenomics AG         Miemietz         4.81         Neutral         2/3           Ferratum         Häßler         20.00         Buy         2/3/5           Ferratum         Häßler         20.00         Buy         2/3/5           Fielmann         Heilmann         58.00         Reduce         Freenet         Sen         36.00         Buy         2           Fuchs Petrolub         Hinkel         47.00         Accumulate         2         2           Gerry Weber         Josef son         9.50         Reduce         2         2/3/5         Gersco         Becker         21.67         Neutral         2/3/5         Gersco Gesco         Becker         21.67         Neutral         2/3/5         Gersco Gesco         Becker         21.60         Neutral         2/3/5         Gersco Gesco         Becker         20.00         Buy	Deut sche Euro Shop	Mayer	42.00	Accumulate		
Drillisch         Sen         41.00         Neutral           ElringKlinger         Schuldt         17.00         Neutral           elumeo SE         Josefson         9.60         Buy           Epigenomics AG         Miemietz         4.81         Neutral         2/3           Euromicron AG         Droste         13.00         Buy         2/3/5           Ferratum         Häßler         20.00         Buy         1           Fielmann         Heilmann         58.00         Reduce         1           Freenet         Sen         36.00         Buy         2           Fuchs Petrolub         Hinkel         47.00         Accumulate         2           Gerry Weber         Josefson         9.50         Reduce         2           Gersco         Becker         21.67         Neutral         2/3/5         Gertzehologies         Droste         28.00         Buy         2/3/5         GGFTTechnologies         Droste         28.00         Buy         2/3/5         GGTTechnologies         Droste         28.00         Buy         2/3/5         GGrand City Properties         Häßler         16.00         Neutral         2/3         Grand City Properties         Häßler         10.00	Deut sche Pf andbrief bank	Häßler	11.30	Accumulate		
ElringKlinger   Schuldt   17.00   Neutral	Deut sche Telekom	Sen	15.50	Neutral		
Blumeo SE	Drillisch	Sen	41.00	Neutral		
EpigenomicsAG         Miemietz         4.81         Neutral         2/3           Euromicron AG         Drost e         13.00         Buy         2/3/5           Ferratum         Häßler         20.00         Buy         2/3/5           Fielmann         Heilmann         58.00         Reduce         Freenet         Sen         36.00         Buy         2           FuchsPetrolub         Hinkel         47.00         Accumulate         2         6         2         6         6         Cumulate         2         2         6         6         Cumulate         2         3         6         6         Cumulate         2         3         6         6         Accumulate         2         3         5         8         6         6         Accumulate         2/3/5         6         6         Accumulate         2/3/5         6         6         Accumulate         2/3         3         6         6         Accumulate         2/3         3         6         6         Accumulate         2/3         3         6         6         Accumulate         2/3         4         8         8         9         2/3         4         8         8         9         9	ElringKlinger	Schuldt	17.00	Neutral		
Euromicron AG         Droste         13.00         Buy         2/3/5           Ferratum         Häßler         20.00         Buy           Fielmann         Heilmann         58.00         Reduce           Freenet         Sen         36.00         Buy         2           FuchsPetrolub         Hinkel         47.00         Accumulate         4           Gerry Weber         Josef son         9.50         Reduce         2           Gesco         Becker         21.67         Neutral         2/3/5           Gfgasst         Sen         0.65         Accumulate         2/3/5           Grand City Properties         Häßler         16.00         Neutral         2/3           Grand City Properties         Häßler         200.00         Buy         4           Hannover Re         Häßler         100.00         Neutral         4           Hugo Boss         Josef son         72.00         Buy         7           Kontron         Sen         3.60         Buy         7           Kontron         Sen         3.60         Buy         7           Kontron         Sen         3.60         Buy         2           Leoni	elumeo SE	Josefson	9.60	Buy		
Ferratum         Häßler         20.00         Buy           Fielmann         Heilmann         58.00         Reduce           Freenet         Sen         36.00         Buy         2           FuchsPetrolub         Hinkel         47.00         Accumulate           Gerry Weber         Josef son         9.50         Reduce           Gesco         Becker         21.67         Neutral         2/3/5           GFTCethologies         Droste         28.00         Buy         2/3/5           Gigaset         Sen         0.65         Accumulate         2/3           Grand City Properties         Häßler         200.00         Buy         Haller           Hannover Re         Häßler         200.00         Buy         Haller           Hugo Boss         Josef son         72.00         Buy         7           Hypoport AG         Häßler         100.00         Buy         7           Kontron         Sen         3.60         Buy         7           KWS         Hinkel         346.00         Buy           Leoni         Schuldt         35.00         Neutral           Linde         Hinkel         160.00         Neutral	EpigenomicsAG	Miemietz	4.81	Neutral	2/3	
Fielmann         Heilmann         58.00         Reduce           Freenet         Sen         36.00         Buy         2           FuchsPetrolub         Hinkel         47.00         Accumulate           Gerry Weber         Josef son         9.50         Reduce           Gesco         Becker         21.67         Neutral         2/3/5           GFTEchnologies         Droste         28.00         Buy         2/3/5           Gigaset         Sen         0.65         Accumulate         2/3           Grand City Properties         Häßler         16.00         Neutral           Hannover Re         Häßler         100.00         Buy           Hannover Re         Häßler         100.00         Buy           Hypoport AG         Häßler         100.00         Buy         7           Kontron         Sen         3.60         Buy         7           Kws         Hinkel         346.00         Buy         7           Kws         Hinkel         346.00         Buy         1           Leoni         Schuldt         35.00         Neutral         1         1         1         1         1         1         1         1 <td>Euromicron AG</td> <td>Droste</td> <td>13.00</td> <td>Buy</td> <td>2/3/5</td> <td></td>	Euromicron AG	Droste	13.00	Buy	2/3/5	
Freenet         Sen         36.00         Buy         2           FuchsPetrolub         Hinkel         47.00         Accumulate           Gerry Weber         Josefson         9.50         Reduce           Gesco         Becker         21.67         Neutral         2/3/5           GFTTechnologies         Droste         28.00         Buy         2/3/5           Gigaset         Sen         0.65         Accumulate         2/3           Grand City Properties         Häßler         16.00         Neutral           Grenke         Häßler         200.00         Buy           Hannover Re         Häßler         100.00         Neutral           Hugo Boss         Josef son         72.00         Buy           Hypoport AG         Häßler         100.00         Buy         7           Kontron         Sen         3.60         Buy         7           KwS         Hinkel         346.00         Buy         1           Leoni         Schuldt         35.00         Neutral         1           Logwin         Mildner         2.56         Accumulate         2/3/5           Manz AG         Rüzgar         42.50         Accumulate	Ferratum	Häßler	20.00	Buy		
FuchsPetrolub         Hinkel         47.00         Accumulate           Gerry Weber         Josef son         9.50         Reduce           Gesco         Becker         21.67         Neutral         2/3/5           GFT Technologies         Droste         28.00         Buy         2/3/5           Gigaset         Sen         0.65         Accumulate         2/3           Grand City Properties         Häßler         16.00         Neutral           Grenke         Häßler         200.00         Buy           Hannover Re         Häßler         100.00         Neutral           Hugo Boss         Josef son         72.00         Buy           Hypoport AG         Häßler         100.00         Buy         7           Kontron         Sen         3.60         Buy         7           KWS         Hinkel         346.00         Buy         1           Leoni         Schuldt         35.00         Neutral         1           Logwin         Mildner         2.56         Accumulate         2/3/5           Manz AG         Rüzgar         42.50         Accumulate         2/3/5           Merck         Miemietz         91.00	Fielmann	Heilmann	58.00	Reduce		
Gerry Weber         Josefson         9.50         Reduce           Gesco         Becker         21.67         Neutral         2/3/5           GFT Technologies         Droste         28.00         Buy         2/3/5           Gigaset         Sen         0.65         Accumulate         2/3           Grand City Properties         Häßler         16.00         Neutral           Grenke         Häßler         200.00         Buy           Hannover Re         Häßler         100.00         Neutral           Hugo Boss         Josef son         72.00         Buy           Hypoport AG         Häßler         100.00         Buy         7           Kontron         Sen         3.60         Buy         8           KWS         Hinkel         346.00         Buy         1           Leoni         Schuldt         35.00         Neutral         1           Linde         Hinkel         160.00         Neutral         2/3/5           Logwin         Mildner         2.56         Accumulate         2/3/5           Manz AG         Rüzgar         42.50         Accumulate         2/3/5           Merck         Miemietz         91.00	Freenet	Sen	36.00	Buy	2	
Gesco         Becker         21.67         Neutral         2/3/5           GFTTechnologies         Droste         28.00         Buy         2/3/5           Gigaset         Sen         0.65         Accumulate         2/3           Grand City Properties         Häßler         16.00         Neutral           Grenke         Häßler         200.00         Buy           Hannover Re         Häßler         100.00         Neutral           Hugo Boss         Josef son         72.00         Buy           Hypoport AG         Häßler         100.00         Buy         7           Kontron         Sen         3.60         Buy         8           KWS         Hinkel         346.00         Buy         1           Leoni         Schuldt         35.00         Neutral         1           Linde         Hinkel         160.00         Neutral         2/3/5           Manz AG         Rüzgar         42.50         Accumulate         2/3/5           MaxAutomation AG         Becker         7.00         Accumulate         2/3/5           Merkur Bank         Häßler         8.80         Buy         2/7           Metro         Bruns	FuchsPetrolub	Hinkel	47.00	Accumulate		
GFTTechnologies         Droste         28.00         Buy         2/3/5           Gigaset         Sen         0.65         Accumulate         2/3           Grand City Properties         Häßler         16.00         Neutral           Grenke         Häßler         200.00         Buy           Hannover Re         Häßler         100.00         Neutral           Hugo Boss         Josef son         72.00         Buy           Hypoport AG         Häßler         100.00         Buy         7           Kontron         Sen         3.60         Buy         8           KWS         Hinkel         346.00         Buy         1           Leoni         Schuldt         35.00         Neutral         1           Linde         Hinkel         160.00         Neutral         2           Logwin         Mildner         2.56         Accumulate         2/3/5           Manz AG         Rüzgar         42.50         Accumulate         2/3/5           MAXAutomation AG         Becker         7.00         Accumulate         2/3/5           Merkur Bank         Häßler         8.80         Buy         2/7           Metro         Bruns	Gerry Weber	Josefson	9.50	Reduce		
Gigaset         Sen         0.65         Accumulate         2/3           Grand City Properties         Häßler         16.00         Neutral         Properties           Grenke         Häßler         200.00         Buy         Public           Hannover Re         Häßler         100.00         Neutral         Public           Hugo Boss         Josef son         72.00         Buy         7           Kontron         Sen         3.60         Buy         Public           KWS         Hinkel         346.00         Buy         Public           Leoni         Schuldt         35.00         Neutral         Public           Linde         Hinkel         160.00         Neutral         Public           Logwin         Mildner         2.56         Accumulate         2/3/5           Manz AG         Rüzgar         42.50         Accumulate         2/3/5           MAXAutomation AG         Becker         7.00         Accumulate         2/3/5           Merkur Bank         Häßler         8.80         Buy         2/7           Metro         Bruns         38.00         Buy           MLP         Häßler         4.30         Accumulate	Gesco	Becker	21.67	Neutral	2/3/5	
Grand City Properties         Häßler         16.00         Neutral           Grenke         Häßler         200.00         Buy           Hannover Re         Häßler         100.00         Neutral           Hugo Boss         Josef son         72.00         Buy           Hypoport AG         Häßler         100.00         Buy         7           Kontron         Sen         3.60         Buy         8           KWS         Hinkel         346.00         Buy         10           Leoni         Schuldt         35.00         Neutral         10	GFTTechnologies	Droste	28.00	Buy	2/3/5	
Grenke         Häßler         200.00         Buy           Hannover Re         Häßler         100.00         Neutral           Hugo Boss         Josef son         72.00         Buy           Hypoport AG         Häßler         100.00         Buy         7           Kontron         Sen         3.60         Buy         8           KWS         Hinkel         346.00         Buy         8           Leoni         Schuldt         35.00         Neutral         8           Linde         Hinkel         160.00         Neutral         2/3/5           Logwin         Mildner         2.56         Accumulate         2/3/5           Manz AG         Rüzgar         42.50         Accumulate         2/3/5           MAXAutomation AG         Becker         7.00         Accumulate         2/3/5           Merck         Miemietz         91.00         Neutral           Merkur Bank         Häßler         8.80         Buy         2/7           Metro         Bruns         38.00         Buy         2/3           MLP         Häßler         4.30         Accumulate         2/3           Munich Re         Häßler         180.00 <td>Gigaset</td> <td>Sen</td> <td>0.65</td> <td>Accumulate</td> <td>2/3</td> <td></td>	Gigaset	Sen	0.65	Accumulate	2/3	
Grenke         Häßler         200.00         Buy           Hannover Re         Häßler         100.00         Neutral           Hugo Boss         Josef son         72.00         Buy           Hypoport AG         Häßler         100.00         Buy         7           Kontron         Sen         3.60         Buy         8           KWS         Hinkel         346.00         Buy         4           Leoni         Schuldt         35.00         Neutral         4           Linde         Hinkel         160.00         Neutral         2/3/5           Logwin         Mildner         2.56         Accumulate         2/3/5           Manz AG         Rüzgar         42.50         Accumulate         2/3/5           MAXAutomation AG         Becker         7.00         Accumulate         2/3/5           Merkur Bank         Häßler         8.80         Buy         2/7           Metro         Bruns         38.00         Buy         2/3           MLP         Häßler         4.30         Accumulate         2/3           Munich Re         Häßler         180.00         Neutral           Nemet schek SE         Droste         4	Grand City Properties	Häßler	16.00	Neutral		
Hugo Boss         Josef son         72.00         Buy           Hypoport AG         Häßler         100.00         Buy         7           Kontron         Sen         3.60         Buy         7           KWS         Hinkel         346.00         Buy         8           Leoni         Schuldt         35.00         Neutral         1           Linde         Hinkel         160.00         Neutral         2           Logwin         Mildner         2.56         Accumulate         2/3/5           Manz AG         Rüzgar         42.50         Accumulate         2/3/5           MAXAutomation AG         Becker         7.00         Accumulate         2/3/5           Merck         Miemietz         91.00         Neutral           Merkur Bank         Häßler         8.80         Buy         2/7           Metro         Bruns         38.00         Buy         2/3           MLP         Häßler         4.30         Accumulate         2/3           Munich Re         Häßler         180.00         Neutral         Neutral           Nemetschek SE         Droste         20.00         Buy           Norma Group         Schuld		Häßler	200.00	Buy		
Hypoport AG         Häßler         100.00         Buy         7           Kontron         Sen         3.60         Buy           KWS         Hinkel         346.00         Buy           Leoni         Schuldt         35.00         Neutral           Linde         Hinkel         160.00         Neutral           Logwin         Mildner         2.56         Accumulate         2/3/5           Manz AG         Rüzgar         42.50         Accumulate         2/3/5           MAXAutomation AG         Becker         7.00         Accumulate         2/3/5           Merck         Miemietz         91.00         Neutral           Merkur Bank         Häßler         8.80         Buy         2/7           Metro         Bruns         38.00         Buy         2/3           MLP         Häßler         4.30         Accumulate         2/3           Munich Re         Häßler         180.00         Neutral         Neutral           Nemetschek SE         Droste         47.00         Reduce         5           Nexus AG         Droste         20.00         Buy           Norma Group         Schuldt         48.00         Buy <td>Hannover Re</td> <td>Häßler</td> <td>100.00</td> <td>Neutral</td> <td></td> <td></td>	Hannover Re	Häßler	100.00	Neutral		
Hypoport AG         Häßler         100.00         Buy         7           Kontron         Sen         3.60         Buy           KWS         Hinkel         346.00         Buy           Leoni         Schuldt         35.00         Neutral           Linde         Hinkel         160.00         Neutral           Logwin         Mildner         2.56         Accumulate         2/3/5           Manz AG         Rüzgar         42.50         Accumulate         2/3/5           MAXAutomation AG         Becker         7.00         Accumulate         2/3/5           Merck         Miemietz         91.00         Neutral           Merkur Bank         Häßler         8.80         Buy         2/7           Metro         Bruns         38.00         Buy         2/3           MLP         Häßler         4.30         Accumulate         2/3           Munich Re         Häßler         180.00         Neutral         Neutral           Nemetschek SE         Droste         47.00         Reduce         5           Nexus AG         Droste         20.00         Buy           Norma Group         Schuldt         48.00         Buy <td>Hugo Boss</td> <td>Josefson</td> <td>72.00</td> <td>Buy</td> <td></td> <td></td>	Hugo Boss	Josefson	72.00	Buy		
Kontron         Sen         3.60         Buy           KWS         Hinkel         346.00         Buy           Leoni         Schuldt         35.00         Neutral           Linde         Hinkel         160.00         Neutral           Logwin         Mildner         2.56         Accumulate         2/3/5           Manz AG         Rüzgar         42.50         Accumulate         2/3/5           MAXAutomation AG         Becker         7.00         Accumulate         2/3/5           Merck         Miemietz         91.00         Neutral           Merkur Bank         Häßler         8.80         Buy         2/7           Metro         Bruns         38.00         Buy         2/3           MLP         Häßler         4.30         Accumulate         2/3           Munich Re         Häßler         180.00         Neutral         1           Nemetschek SE         Droste         47.00         Reduce         5           NexusAG         Droste         20.00         Buy           Norma Group         Schuldt         48.00         Buy           OHB SE         Rüzgar         20.00         Neutral         7 <t< td=""><td></td><td></td><td>100.00</td><td></td><td>7</td><td></td></t<>			100.00		7	
KWS         Hinkel         346.00         Buy           Leoni         Schuldt         35.00         Neutral           Linde         Hinkel         160.00         Neutral           Logwin         Mildner         2.56         Accumulate         2/3/5           Manz AG         Rüzgar         42.50         Accumulate         2/3/5           MAXAutomation AG         Becker         7.00         Accumulate         2/3/5           Merck         Miemietz         91.00         Neutral           Merkur Bank         Häßler         8.80         Buy         2/7           Metro         Bruns         38.00         Buy         2/3           MLP         Häßler         4.30         Accumulate         2/3           Munich Re         Häßler         180.00         Neutral         1           Nemetschek SE         Droste         47.00         Reduce         5           Nexus AG         Droste         20.00         Buy           Norma Group         Schuldt         48.00         Buy           OHB SE         Rüzgar         20.00         Neutral         7           OVB Holding AG         Häßler         20.00         Buy		Sen				
Leoni         Schuldt         35.00         Neutral           Linde         Hinkel         160.00         Neutral           Logwin         Mildner         2.56         Accumulate         2/3/5           Manz AG         Rüzgar         42.50         Accumulate         2/3/5           MAXAutomation AG         Becker         7.00         Accumulate         2/3/5           Merck         Miemietz         91.00         Neutral           Merkur Bank         Häßler         8.80         Buy         2/7           Metro         Bruns         38.00         Buy         2/3           MLP         Häßler         4.30         Accumulate         2/3           Munich Re         Häßler         180.00         Neutral         1           Nemetschek SE         Droste         47.00         Reduce         5           Nexus AG         Droste         20.00         Buy           Norma Group         Schuldt         48.00         Buy           OHB SE         Rüzgar         20.00         Neutral         7           OVB Holding AG         Häßler         20.00         Buy         2/5/7	KWS	Hinkel				
Linde         Hinkel         160.00         Neutral           Logwin         Mildner         2.56         Accumulate         2/3/5           Manz AG         Rüzgar         42.50         Accumulate         2/3/5           MAXAutomation AG         Becker         7.00         Accumulate         2/3/5           Merck         Miemietz         91.00         Neutral           Merkur Bank         Häßler         8.80         Buy         2/7           Metro         Bruns         38.00         Buy         2/3           MLP         Häßler         4.30         Accumulate         2/3           Munich Re         Häßler         180.00         Neutral         180.00           Nemet schek SE         Droste         47.00         Reduce         5           Nexus AG         Droste         20.00         Buy           Norma Group         Schuldt         48.00         Buy           OHB SE         Rüzgar         20.00         Neutral         7           OVB Holding AG         Häßler         20.00         Buy         2/5/7	Leoni	Schuldt				
Logwin         Mildner         2.56         Accumulate         2/3/5           Manz AG         Rüzgar         42.50         Accumulate         2/3/5           MAXAutomation AG         Becker         7.00         Accumulate         2/3/5           Merck         Miemietz         91.00         Neutral           Merkur Bank         Häßler         8.80         Buy         2/7           Metro         Bruns         38.00         Buy         2/3           MLP         Häßler         4.30         Accumulate         2/3           Munich Re         Häßler         180.00         Neutral         180.00         Neutral           Nemet schek SE         Droste         47.00         Reduce         5           Nexus AG         Droste         20.00         Buy           Norma Group         Schuldt         48.00         Buy           OHB SE         Rüzgar         20.00         Neutral         7           OVB Holding AG         Häßler         20.00         Buy         2/5/7		Hinkel				
Manz AG         Rüzgar         42.50         Accumulate         2/3/5           MAXAutomation AG         Becker         7.00         Accumulate         2/3/5           Merck         Miemietz         91.00         Neutral           Merkur Bank         Häßler         8.80         Buy         2/7           Metro         Bruns         38.00         Buy         2/3           MLP         Häßler         4.30         Accumulate         2/3           Munich Re         Häßler         180.00         Neutral         180.00           Nemetschek SE         Droste         47.00         Reduce         5           Nexus AG         Droste         20.00         Buy           Norma Group         Schuldt         48.00         Buy           OHB SE         Rüzgar         20.00         Neutral         7           OVB Holding AG         Häßler         20.00         Buy         2/5/7					2/3/5	
MAXAutomation AG         Becker         7.00         Accumulate         2/3/5           Merck         Miemietz         91.00         Neutral           Merkur Bank         Häßler         8.80         Buy         2/7           Metro         Bruns         38.00         Buy         2/3           MLP         Häßler         4.30         Accumulate         2/3           Munich Re         Häßler         180.00         Neutral         Neutral           Nemetschek SE         Droste         47.00         Reduce         5           Nexus AG         Droste         20.00         Buy           Norma Group         Schuldt         48.00         Buy           OHB SE         Rüzgar         20.00         Neutral         7           OVB Holding AG         Häßler         20.00         Buy         2/5/7	=					
Merck         Miemietz         91.00         Neutral           Merkur Bank         Häßler         8.80         Buy         2/7           Metro         Bruns         38.00         Buy         2/3           MLP         Häßler         4.30         Accumulate         2/3           Munich Re         Häßler         180.00         Neutral           Nemet schek SE         Droste         47.00         Reduce         5           Nexus AG         Droste         20.00         Buy           Norma Group         Schuldt         48.00         Buy           OHB SE         Rüzgar         20.00         Neutral         7           OVB Holding AG         Häßler         20.00         Buy         2/5/7		=				
Merkur Bank         Häßler         8.80         Buy         2/7           Metro         Bruns         38.00         Buy           MLP         Häßler         4.30         Accumulate         2/3           Munich Re         Häßler         180.00         Neutral           Nemet schek SE         Droste         47.00         Reduce         5           Nexus AG         Droste         20.00         Buy           Norma Group         Schuldt         48.00         Buy           OHB SE         Rüzgar         20.00         Neutral         7           OVB Holding AG         Häßler         20.00         Buy         2/5/7						
Metro         Bruns         38.00         Buy           MLP         Häßler         4.30         Accumulate         2/3           Munich Re         Häßler         180.00         Neutral           Nemet schek SE         Droste         47.00         Reduce         5           Nexus AG         Droste         20.00         Buy           Norma Group         Schuldt         48.00         Buy           OHB SE         Rüzgar         20.00         Neutral         7           OVB Holding AG         Häßler         20.00         Buy         2/5/7					2/7	
MLP         Häßler         4.30         Accumulate         2/3           Munich Re         Häßler         180.00         Neutral           Nemet schek SE         Droste         47.00         Reduce         5           NexusAG         Droste         20.00         Buy           Norma Group         Schuldt         48.00         Buy           OHB SE         Rüzgar         20.00         Neutral         7           OVB Holding AG         Häßler         20.00         Buy         2/5/7						
Munich Re         Häßler         180.00         Neutral           Nemetschek SE         Droste         47.00         Reduce         5           Nexus AG         Droste         20.00         Buy           Norma Group         Schuldt         48.00         Buy           OHB SE         Rüzgar         20.00         Neutral         7           OVB Holding AG         Häßler         20.00         Buy         2/5/7					2/3	
Nemet schek SE         Droste         47.00         Reduce         5           NexusAG         Droste         20.00         Buy           Norma Group         Schuldt         48.00         Buy           OHB SE         Rüzgar         20.00         Neutral         7           OVB Holding AG         Häßler         20.00         Buy         2/5/7					2.3	
NexusAG         Droste         20.00         Buy           Norma Group         Schuldt         48.00         Buy           OHB SE         Rüzgar         20.00         Neutral         7           OVB Holding AG         Häßler         20.00         Buy         2/5/7					5	
Norma Group         Schuldt         48.00         Buy           OHB SE         Rüzgar         20.00         Neutral         7           OVB Holding AG         Häßler         20.00         Buy         2/5/7					S .	
OHB SE         Rüzgar         20.00         Neutral         7           OVB Holding AG         Häßler         20.00         Buy         2/5/7						
OVB Holding AG Häßler 20.00 Buy 2/5/7	·				7	
-						
rautzia maisier ZZ.00 Accumulate					2/5//	
Pfeiffer Vacuum Sen 92.00 Buy						

Coverage	Analyst	Target	Rating	Disc.
PSI	Droste	13.00	Accumulate	2/3
RIB Software	Droste	18.00	Buy	2/3
RTL Group	Josefson	81.00	Accumulate	
SAF-Holland	Schuldt	15.50	Accumulate	7
Siegfried Holding AG	Miemietz	220.00	Accumulate	
SLM Solutions	Sen	27.50	Neutral	
SMT Scharf AG	Rüzgar	14.50	Neutral	2/3
Software AG	Droste	30.00	Neutral	
Suedzucker	Bruns	25.00	Buy	
SuessMicroTec	Sen	7.00	Neutral	2/3
Surteco	Mildner	27.00	Buy	2/3
Syzygy AG	Heilmann	13.00	Neutral	2/3
Talanx Group	Häßler	32.00	Accumulate	
Technotrans	Becker	24.00	Accumulate	2/3
TELECOLUMBUS	Sen	10.00	Buy	
Telefonica Deut schland	Sen	3.70	Neutral	
Unit ed Internet	Sen	55.00	Buy	
va-Q-tec	Sen	17.00	Buy	2/3/5
VIB Vermoegen	Rothenbacher	22.00	Buy	
Viscom	Rüzgar	14.50	Accumulate	2/3
Volkswagen	Schuldt	166.00	Buy	
WCMAG	Mayer	3.25	Buy	2/3
Wilex	Miemietz	4.00	Buy	2/3
Wincor Nixdorf	Sen	50.00	Accumulate	
windeln.de	Josefson	5.00	Buy	2

\*=Coverage suspended Source: equinet Recommendations





## Notice according to § 34 b (German) Securities Trading Act ("Wertpapierhandelsgesetz")

This document is issued by equinet Bank AG ("equinet Bank"). It has been prepared by its authors independently of the Company, and none of equinet Bank, the Company or its shareholders has independently verified any of the information given in this document.

equinet Bank possesses relations to the covered companies as detailed in the table on the previous page. Additional information and disclosures will be made available upon request and/or can be looked up on our website http://www.equinet Bank-ag.de

- 1 equinet Bank and/or its affiliate(s) hold(s) more than 5% of the share capital of this company calculated under computational methods required by German law.
- 2 equinet Bank acts as a designated sponsor for this company, including the provision of bid and ask offers. Therefore, we regularly possess shares of the company in our proprietary trading books. equinet Bank receives a commission from the company for the provision of the designated sponsor services.
- 3 The designated sponsor services include a contractually agreed provision of research services.
- 4 Within the last twelve months, equinet Bank was involved as a lead or co-lead manager in the public offering of securities which are/whose issuer is the subject of this report.
- 5 Within the last twelve months, equinet Bank and/or its affiliate(s) provided investment banking- and/or other consultancy services for this company and/or it's shareholders
- 6 equinet Bank and/or its affiliate(s) has/have other substantial financial interests in relation to this issuer.
- 7 equinet Bank has entered into an agreement with this company about the preparation of research reports and in return receives a compensation.

Companies of the equinet Bank group and/or its directors, officers and employees or clients may take positions in, and may make purchases and/or sales as principal or agent in the securities or related financial instruments discussed in our reports. The equinet Bank group may provide investment banking and other services to and/or serve as directors of the companies referred to in our reports.

In compliance with Para 5 Sec. 4 of the Ordinance on the Analysis of Financial Instruments (FinAnV) equinet Bank has realized additional internal and organizational measures, such as specific research guidelines, to prevent or manage conflicts of interest.

Neither the company nor its employees are allowed to receive donations from third parties with a special interest in the content of the analysis.

The salary of the research analysts of equinet Bank AG does not depend on the investment banking transactions of the company. Nevertheless, this does not rule out the payment of a bonus which depends on the overall financial performance of the bank.

Particular care is taken that the individual performance of each research analyst of equinet Bank AG is not being assessed by a manager of another business division with similar or same interests.

To assure a highest degree of transparency equinet Bank AG regularly provides - on a quarterly basis - a summary according to Para 5 Sec. 4 No. 3 of the Ordinance on the Analysis of Financial Instruments (FinAnV). It informs about the overall analysts recommendations and sets them in a relationship to those companies, for which equinet Bank provided investment banking services within the last twelve months. This summary is published via our website http://www.equinet Bank-ag.de.

Furthermore, we refer to our conflict of interest policy as well as the German Securities Trading Act (WpHG) and the Ordinance on the Analysis of Financial Instruments (FinAnV) provided in the download area of our website http://www.equinet Bank-ag.de.

#### Remarks

#### **Recommendation System**

Buy - The stock is expected to generate a total return of over 15% during the next 12 months time horizon. Accumulate - The stock is expected to generate a total return of 5% to 15% during the next 12 months time horizon. Neutral - The stock is expected to generate a total return of -5% to 5% during the next 12 months time horizon Reduce - The stock is expected to generate a total return of -15% to -5% during the next 12 months time horizon Sell - The stock is expected to generate a total return below -15% during the next 12 months time horizon

#### **Basis of Valuation**

equinet Bank uses for valuation purposes primarily DCF-Valuations and Sum-Of-The-Parts-Valuations as well as peer group comparisons.

#### Share prices

Share prices in this analysis are the German closing prices of the last trading day before the publication unless stated otherwise in the research report.

#### Sources

equinet Bank has made any effort to carefully research all information contained in the analysis. The information on which the analysis is based has been obtained from sources which we believe to be reliable such as, for example, Reuters, Bloomberg and the relevant press as well as the company which is the subject of the analysis. Only that part of the research note is made available to the issuer, who is the subject of the analysis, which is necessary to properly reconcile with the facts. Should this result in considerable changes a reference is made in the research note.

#### Actualizations

Opinions expressed in this analysis are our current opinions as of the issuing date indicated on this document. We do not commit ourselves in advance to whether and in which intervals updates are made.





#### **DISCLAIMER**

THE PREPARATION OF THIS DOCUMENT IS SUBJECT TO REGULATION BY GERMAN LAW. THIS DOCUMENT IS BEING SUPPLIED TO YOU SOLELY IN YOUR CAPACITY AS A PROFESSIONAL INSTITUTIONAL INVESTOR FOR YOUR INFORMATION AND MAY NOT BE REPRODUCED OR PASSED ON, DIRECTLY OR INDIRECTLY, TO ANY OTHER PERSON OR PUBLISHED, IN WHOLE OR IN PART, FOR ANY PURPOSE. NEITHER THIS DOCUMENT NOR ANY COPY OF IT MAY BE TAKEN OR TRANSMITTED INTO AUSTRALIA, CANADA OR JAPAN OR DISTRIBUTED, DIRECTLY OR INDIRECTLY, IN AUSTRALIA, CANADA OR JAPAN OR TO ANY RESIDENT THEREOF.

THE DELIVERY OF THIS RESEARCH REPORT TO U.S. PERSONS IN THE UNITED STATES OF AMERICA IS MADE BY AND UNDER THE RESPONSIBILITY OF GSN NA, INC. (REGISTERED WITH THE SEC). THIS RESEARCH REPORT IS ONLY INTENDED FOR PERSONS WHO QUALIFY AS MAJOR U.S. INSTITUTIONAL INVESTORS, AS DEFINED IN SECURITIES EXCHANGE ACT RULE 15A-6, AND DEAL WITH GSN NA, INC. HOWEVER, THE DELIVERY OF THIS RESEARCH REPORT OR SUMMARY TO ANY U.S. PERSON SHALL NOT BE DEEMED A RECOMMENDATION OF GSN NA, INC. TO EFFECT ANY TRANSACTIONS IN THE SECURITIES DISCUSSED HEREIN OR AN ENDORSEMENT OF ANYOPINION EXPRESSED HEREIN. GSN NA, INC. MAY FURNISH UPON REQUEST ALL INVESTMENT INFORMATION AVAILABLE TO IT SUPPORTING ANY RECOMMENDATIONS MADE IN THIS RESEARCH REPORT. ALL TRADES WITH U.S. RECIPIENTS OF THIS RESEARCH SHALL BE EXECUTED THROUGH GSN NA, INC.

THIS DOCUMENT IS FOR DISTRIBUTION IN THE U.K. ONLY TO PERSONS WHO HAVE PROFESSSIONAL EXPERIENCE IN MATTERS RELATING TO INVESTMENTS AND FALL WITHIN ARTICLE 19(5) OF THE FINANCIAL SERVICES AND MARKETS ACT 2000 (FINANCIAL PROMOTION) ORDER 2005 (THE "ORDER") OR (ii) ARE PERSONS FALLING WITHIN ARTICLE 49(2)(A) TO (D) OF THE ORDER, NAMELY HIGH NET WORTH COMPANIES, UNINCORPORATED ASSOCIATIONS ETC (ALL SUCH PERSONS TOGETHER BEING REFERRED TO AS "RELEVANT PERSONS"). THIS DOCUMENT MUST NOT BE ACTED ON OR RELIED UPON BY PERSONS WHO ARE NOT RELEVANT PERSONS. ANY INVESTMENT OR INVESTMENT ACTIVITY TO WHICH THIS DOCUMENT RELATES IS AVAILABLE ONLY TO RELEVANT PERSONS AND WILL BE ENGAGED IN ONLY WITH RELEVANT PERSONS.

THE DISTRIBUTION OF THIS DOCUMENT IN OTHER JURISDICTIONS OR TO RESIDENTS OF OTHER JURISDICTIONS MAY ALSO BE RESTRICTED BY LAW, AND PERSONS INTO WHOSE POSSESSION THIS DOCUMENT COMES SHOULD INFORM THEMSELVES ABOUT, AND OBSERVE, ANY SUCH RESTRICTIONS. BY ACCEPTING THIS REPORT YOU AGREE TO BE BOUND BY THE FOREGOING INSTRUCTIONS. YOU SHALL INDEMNIFY equinet BANK AGAINST ANY DAMAGES, CLAIMS, LOSSES, AND DETRIMENTS RESULTING FROM OR IN CONNECTION WITH THE UNAUTHORIZED USE OF THIS DOCUMENT.

This report is for informational purposes only and has no regard to the specific investment objectives, financial situation or particular needs of any specific recipient. This publication is intended to provide information to assist institutional investors in making their own investment decisions, not to provide investment advice to any specific investor. Therefore, investments discussed and recommendations made herein may not be suitable for all investors: readers must exercise their own inde-pendent judgment as to the suitability of such investments and recommendations in the light of their own investment objectives, experience, taxation status and financial position.

The information herein is believed by equinet Bank to be reliable and has been obtained from sources believed to be reliable, but equinet Bank makes no representation as to the accuracy or completeness of such information. The information given in this report is subject to change without notice; it may be incomplete or condensed and it may not contain all material information concerning the Company. Opinions expressed herein may differ or be contrary to opinions expressed by other business areas of the equinet Bank group as a result of using different assumptions and criteria. equinet Bank is under no obligation to update or keep the information current. equinet Bank provides data concerning the future development of securities in the context of its usual research activity. However, if a financial instrument is denominated in a currency other than an investor's currency, a change in exchange rates may adversely affect the price or value of, or the income derived from, the financial instrument, and such investor effectively assumes currency risk. In addition, income from an investment may fluctuate and the price or value of financial instruments de-scribed in this report, either directly or indirectly, may rise or fall. Furthermore, past performance is not necessarily indicative of future results. Neither the author nor equinet Bank accepts any liability whatsoever for any loss howsoever arising from any use of this publication or its contents or otherwise arising in connection herewith, except as provided for under applicable regulations.

equinet Bank shall only be liable for any damages intentionally caused or which result from any gross negligence of equinet Bank. Further equinet Bank shall be liable for the breach of a material obligation of equinet Bank, however, limited to the amount of the typical foreseeable which shall in no event exceed the amount of EUR 10,000. German law shall be applicable and court of jurisdiction for all disputes shall be Frankfurt/Main (Germany).

#### **Competent Supervisory Authority:**

Bundesanstalt für Finanzdienstleistungsaufsicht -BaFin- (Federal Financial Supervisory Authority) Graurheindorfer Straße 108, 53117 Bonn and Marie-Curie-Str. 24-28, 60439 Frankfurt am Main.

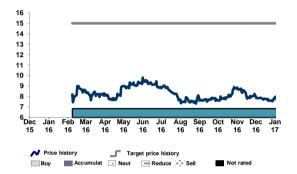


# Recommendation history for DALDRUP & SOEHNE

Date	Recommendation	Target price	Price at change date
08-Feb-17	Buy	9.50	7.97

Source: Factset & ESN, price data adjusted for stock splits.

This chart shows equinet Bank continuing coverage of this stock; the current analyst may or may not have covered it over the entire period. Current analyst: Winfried Becker (since 11/01/2017)







# **ESN Recommendation System**

The ESN Recommendation System is **Absolute**. It means that each stock is rated on the basis of a **total return**, measured by the upside potential (including dividends and capital reimbursement) over a **12 month time horizon**.

SELL	REDUCE	NEUTRAL		ACCUMULATE	BUY
	-15%	-5%	5%	15%	

The ESN spectrum of recommendations (or ratings) for each stock comprises 5 categories: **Buy (B), Accumulate (A), Neutral (N), Reduce (R) and Sell (S)**.

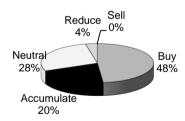
Furthermore, in specific cases and for a limited period of time, the analysts are allowed to rate the stocks as **Rating Suspended (RS)** or **Not Rated (NR)**, as explained below.

### Meaning of each recommendation or rating:

- Buy: the stock is expected to generate total return of over 15% during the next 12 months time horizon
- Accumulate: the stock is expected to generate total return of 5% to 15% during the next 12 months time horizon
- Neutral: the stock is expected to generate total return of -5% to +5% during the next 12 months time horizon
- Reduce: the stock is expected to generate total return of -5% to -15% during the next 12 months time horizon
- **Sell**: the stock is expected to generate total return **under -15%** during the next 12 months time horizon
- Rating Suspended: the rating is suspended due to a change of analyst covering the stock or a capital operation (take-over bid, SPO, ...) where the issuer of the document (a partner of ESN) or a related party of the issuer is or could be involved
- Not Rated: there is no rating for a company being floated (IPO) by the issuer of the document (a partner of ESN) or a related party of the issuer

Certain flexibility on the limits of total return bands is permitted especially during higher phases of volatility on the markets

**Equinet Ratings Breakdown** 



For full ESN Recommendation and Target price history (in the last 12 months) please see ESN Website <u>Link</u> Date and time of production: (*This field contains the date and time*) *CET*First date and time of dissemination: (*This field contains the date and time*) *CET* 



These reports have been prepared and issued by the Members of European Securities Network LLP ('ESN'). ESN, its Members and their affiliates (and any director, officer or employee thereof), are neither liable for the proper and complete transmission of these reports nor for any delay in their receipt. Any unauthorised use, disclosure, copying, distribution, or taking of any action in reliance on these reports is strictly prohibited. The views and expressions in the reports are expressions of opinion and are given in good faith, but are subject to change without notice. These reports may not be reproduced in whole or in part or passed to third parties without permission. The information herein was obtained from various sources. ESN, its Members and their affiliates (and any director, officer or employee thereof) do not guarantee their accuracy or completeness, and neither ESN, nor its Members, nor its Members' affiliates (nor any director, officer or employee thereof) shall be liable in respect of any errors or omissions or for any losses or consequential losses arising from such errors or omissions. Neither the information contained in these reports nor any opinion expressed constitutes an offer, or an invitation to make an offer, to buy or sell any securities or any options, futures or other derivatives related to such securities ('related investments'). These reports are prepared for the clients of the Members of ESN only. They do not have regard to the specific investment objectives, financial situation and the particular needs of any specific person who may receive any of these reports. Investors should seek financial advice regarding the appropriateness of investing in any securities or investment strategies discussed or recommended in these reports and should understand that statements regarding future prospects may not be realised. Investors should note that income from such securities, if any, may fluctuate and that each security's price or value may rise or fall. Accordingly, investors may each security's price or value may rise or fall. Accordingly, investors may receive back less than originally invested. Past performance is not necessarily a guide to future performance. Foreign currency rates of exchange may adversely affect the value, price or income of any security or related investment mentioned in these reports. In addition, investors in securities such as ADRs, whose value are influenced by the currency of the underlying security, effectively assume currency risk. ESN, its Members and their affiliates may submit a pre-publication draft (without mentioning neither the recommendation nor the target price/fair value) of its reports for review to the Investor Relations Department of the issuer forming the subject of the report, solely for the purpose of correcting any inadvertent material inaccuracies. Like all members purpose of correcting any inadvertent material inaccuracies. Like all members employees, analysts receive compensation that is impacted by overall firm profitability For further details about the analyst certification, the specific risks of the company and about the valuation methods used to determine the price targets included in this report/note, please refer to the specific disclaimer pages prepared by the ESN Members. In the case of a short note please refer to the latest relevant published research on single stock or contact the analyst named on the front of the report/note for detailed information on the valuation methods, earning estimates and risks. A full description of all the organisational and administrative measures taken by the Members of ESN to manage interest and conflicts of interest are available on the website of the Members. Research is available through the ESN Members sales representative. ESN will provide periodic updates on companies or sectors based on company-specific periodic updates on companies or sectors based on company-specific developments or announcements, market conditions or any other publicly available information. Unless agreed in writing with an ESN Member, this research is intended solely for internal use by the recipient. Neither this document nor any copy of it may be taken or transmitted into Australia, Canada or Japan or distributed, directly or indirectly, in Australia, Canada or Japan or to any resident thereof. This document is for distribution in the U.K. Only to persons who have professional experience in matters relating to investments and fall within article 19(5) of the financial services and markets act 2000 (financial promotion) order 2005 (the "order") or (ii) are persons falling within article 49(2)(a) to (d) of the order, namely high net worth companies, unincorporated associations etc (all such persons together being referred to as "relevant persons"). This document must not be acted on or relied upon by persons who are not relevant persons. Any investment or investment activity to which this document relates is available only to relevant persons and will be engaged in only with relevant persons. The distribution of this document in other jurisdictions or to residents of other jurisdictions may also be restricted by law, and persons into whose possession this document comes should inform themselves about, and observe, any such restrictions. By accepting this report you agree to be bound by the foregoing instructions. You shall indemnify ESN, its Members and their affiliates (and any director, officer or employee thereof) against any damages, claims, losses, and detriments resulting from or in connection with the unauthorized use of this document.

For disclosure upon "conflicts of interest" on the companies under coverage by all the ESN Members and on each "company recommendation history", please visit the ESN website (www.esnpartnership.eu) or refer to the ESN Members website. Additional information is always available upon request. For additional information and individual disclaimers please refer to www.esnpartnership.eu and to each ESN Member websites:

akros.it regulated by the CONSOB - Commissione Nazionale per le Società e la Borsa

www.caixabi.pt regulated by the CMVM - Comissão do Mercado de Valores Mobiliários

www.cmcicms.com regulated by the AMF - Autorité des marchés financiers

www.equinet-ag.de regulated by the BaFin - Bundesanstalt für Finanzdienstleistungsaufsicht

www.ibg.gr regulated by the HCMC - Hellenic Capital Market Commission

www.nibcmarkets.com regulated by the AFM - Autoriteit Financiële Markten

www.op.fi regulated by the Financial Supervision Authority

www.valores.qvcqaesco.es regulated by CNMV - Comisión Nacional del Mercado de Valores

#### Members of ESN (European Securities Network LLP)



GRUPPO (BIPH)

Banca Akros S.p.A. Viale Eginardo, 29 20149 MILANO

Phone: +39 02 43 444 389 Fax: +39 02 43 444 302



Caixa-Banco de Investimento Rua Barata Salgueiro, nº 33 1269-057 Lisboa Portugal

Phone: +351 21 313 73 00 Fax: +351 21 389 68 98

### CM-CIC Market Solutions

**CM - CIC Market Solutions** 6. avenue de Provence 75441 Paris

Cedex 09 France

Phone: +33 1 53 48 80 78 Fax: +33 1 53 48 82 25



equinet Bank AG Gräfstraße 97 60487 Frankfurt am Main

Germany Phone:+49 69 – 58997 – 212 Fax:+49 69 - 58997 - 299



GVC Gaesco Beka, SV, SA C/ Marques de Villamagna 3 28001 Madrid Spain Phone: +34 91 436 7813

# INVESTMENT BANK OF GREECE

Investment Bank of Greece

32 Aigialeias Str & Paradissou. 151 25 Maroussi, Greece Tel: +30 210 81 73 383



NIBC Markets N.V. Nieuwezijds Voorburgwal 162 P O Box 235 1000 AE Amsterdam

The Netherlands Phone: +31 20 550 8500 Fax: +31 20 626 8064



OP Corporate Bank plc P.O.Box 308 Teollisuuskatu 1, 00013 Helsinki Phone: +358 10 252 011

Fax: +358 10 252 2703

